

School Plan for Student Achievement (SPSA) Template

The School Plan for Student Achievement (SPSA) is meant to consolidate all school-level planning efforts into one plan for programs funded through the consolidated application (ConApp), pursuant to the California Education Code (EC) Section 64001 and the Elementary and Secondary Education Act as amended by the Every Student Succeeds Act (ESSA).

The purpose of the SPSA is to increase the overall effectiveness of the school program by crafting a strategic plan that maximizes the resources available to the school while minimizing duplication of effort with the ultimate goal of increasing student achievement.

The School Site Council (SSC) is required to develop and annually review the SPSA, establish an annual budget, and make modifications in the plan to reflect changing needs and priorities, as applicable, pursuant to EC 52853(b) and 52855.

California's ESSA State Plan significantly shifts the state's approach to the utilization of federal resources in support of underserved student groups. The SPSA provides schools with the opportunity to document their approach to maximizing the impact of federal investments in support of underserved students.

The implementation of ESSA in California presents an opportunity for schools to innovate with their federally-funded programs and align them with the priority goals of the school and the LEA that are being realized under the state's Local Control Funding Formula (LCFF).

LCFF provides schools and LEAs flexibility to design programs and provide services that meet the needs of students in order to achieve readiness for college, career, and lifelong learning. The SPSA planning process supports continuous cycles of action, reflection, and improvement.

School Name

Landau Elementary School

Address

30310 Landau Blvd. Cathedral City, CA 92234-5200

County-District-School (CDS) Code	33-67173-6107601
Principal	Wendy Meka
District Name	Palm Springs Unified School District
SPSA Revision Date	7/1/2024 - 6/30/2025
Schoolsite Council (SSC) Approval Date	October 10, 2024
Local Board Approval Date	November 12, 2024

X This certifies that updates to my SPSA are completed

In the pages that follow, please describe the school's plan for making the best use of federal ESEA resources in alignment with other federal, state, and local programs.

Table of Contents

SPSA Title Page	1
Table of Contents	3
School Vision and Mission	4
School Profile	4
Purpose and Description	5
Educational Partner Involvement	5
Resource Inequities	6
Needs Assessment – Review of Performance	7
Reflections: Success	7
Reflections: Identified Need	8
School and Student Performance Data	9
Student Enrollment	9
Student Population	11
Overall Performance	12
Academic Performance	13
Academic Engagement	19
Conditions & Climate	22
Annual Review and Update	25
Goal 1 – Increased Academic Achievement	25
Goal 2 – Parent Engagement	34
Goal 3 – Safe and Healthy Learning Environment	38
Goals, Strategies, & Proposed Expenditures	43
Goal 1	43
Goal 2	53
Goal 3	57
Centralized Services for Planned Improvements in Student Performance	64
Budget Summary and Consolidation	66
Budget Summary	66
Allocations by Funding Source	66
Other Federal, State, and Local Funds	66
Expenditures by Funding Source	67
Expenditures by Budget Reference	68
Expenditures by Budget Reference and Funding Source	69
School Site Council Membership	70
Recommendations and Assurances	71

School Vision and Mission

It is Landau Elementary's mission to prepare our students for the rapidly changing world, while implementing innovative practices within a positive and engaging atmosphere.

The vision at Landau Elementary is to build a strong school community by developing partnerships with families. We provide rigorous academic learning and utilize progressive technology to promote critical thinking and problem solving skills. Our collaborative teaching practices are both reflective and responsive, while maintaining enthusiasm about the teaching and learning process. We have a personal commitment to each student to create and maintain a safe learning environment by fostering positive social-emotional growth to ensure that each student has the opportunity to pursue their life goals.

In order to achieve the shared vision of our school, Landau Elementary staff have made the following collective commitments:

We will engage in open, two-way communication with families by providing ongoing information about their children and offer specific ideas or resources to help families become full partners in their child's education.

We will plan and implement effective differentiated instruction and strategies to meet the unique needs of each student in small and whole group environments and make changes to keep students engaged and challenged.

We will commit to provide intervention and enrichment opportunities.

We will actively participate in positive and productive professional learning communities which focuses on student achievement.

We will collaborate with our team using evidence of student learning and common data to improve our instructional practice to meet the needs of each student.

We will commit to create and use results of ongoing common assessments to drive instruction.

We will continue to learn about new technology practices and incorporate these practices into our daily lessons to create 21st century learners.

We will agree to use the common language about behavioral expectations and consistently reinforce using our socialemotional curriculum.

We will agree to have a growth mindset and hold ourselves accountable to be a positive role model for all students. We will contribute to a culture of celebration by acknowledging the efforts and achievements of our students and colleagues as we continually strive for even greater success.

School Profile

Landau Elementary School is located in Cathedral City, a community adjacent to Palm Springs. As one of 16 elementary schools in the Palm Springs Unified School District, Landau serves approximately 600 students in grades Transitional Kindergarten through five in regular education and special education settings. Landau opened in September 1988, and operates on a traditional schedule.

The School Plan for Student Achievement is updated annually by the Landau School Site Council. Our school evaluates the effectiveness of our School Plan after SBAC test scores are released at the beginning of each year, and our School Site Council and other leadership groups have had the opportunity to review and analyze all student achievement data. Monitoring comments will be added to our School Plan throughout the year. Revisions to our School Plan, and subsequent Board approval will occur if there are substantial budget and/or material changes during the school year.

Landau Elementary School, Palm Springs Unified School District, and the California Department of Education have a shared responsibility for the education of all students, that is supported by each entity through academic standards, accountability measures at the site, district, and state level, monitoring of programs for all students, including English Learners and those with special needs at all levels, funding support and established budget processes, and personnel support.

Purpose and Description

Briefly describe the purpose of this plan (Select from Schoolwide Program, Comprehensive Support and Improvement, Targeted Support and Improvement, or Additional Targeted Support and Improvement)

Schoolwide Program

Briefly describe the school's plan for effectively meeting the ESSA requirements in alignment with the Local Control and Accountability Plan and other federal, state, and local programs.

Landau Elementary Site Council (SSC) meets regularly during the school year to review and update the school plan including proposed expenditures of Title I funds. School goals are based upon results from a schoolwide comprehensive needs assessment that includes an analysis of verifiable state data, including information displayed on the CA School Dashboard and CDE DataQuest. Other district and school data, including interim and common formative assessment results, are utilized to measure and monitor student progress throughout the school year. School goals are aligned with PSUSD LCAP goals and include the same metrics/indicators. Input is solicited from educational partners, including school advisory committees such as the ELAC and School Leadership team. The Landau Elementary School Plan addresses how LCFF and Title I funds will be used to improve the academic performance of all students and close student group achievement gaps.

Educational Partner Involvement

How, when, and with whom did the school consult as part of the planning process for this SPSA/Annual Review and Update?

Involvement Process for the SPSA and Annual Review and Update

SSC Election Dates and Results:

- Staff Classified and Certificated Nominations were solicited via email on August 24, 2023. Nominating themselves were Isabel Montez and Sandy Mason (certificated) and Cynthia Hosmer (classified). Voting occurred through a Google Form and was due by 9/7/23. Three new staff members were elected: Isabel Montez, Sandy Mason, and Cynthia Hosmer.
- Parent Nomination forms were posted via Parent Square as a Google Form on August 24, 2023 and due on August 31, 2023. The ballots were sent home in the same manner on 9/1/23 and due on 9/7/23. Two new parents were elected: Kama Kaina and Alicia Gaspar.

SSC Meeting Dates and Topics:

- September 20, 2023 SSC Training
- October 10, 2023 Review and approve bylaws, elect officers, 3-way compact, and Parent Engagement Policy, discuss SPSA updates
- February 27, 2024 Discuss STAR Data, LCAP input discussion (district presentation), SPSA updates and expenditures
- April 9, 2024 Review and discuss ELAC input, review and discuss 2023-24 SPSA, recommendations for 24-25 actions, prepare response to ELAC
- April 30, 2024 Panorama Survey data, Review 24-25 SPSA updates, approve 24-25 plan

ELAC Meeting Dates and Topics:

- October 3, 2023 Purpose of ELAC, representative voting, review of attendance information
- December 5 2023 EL Needs Assessment, upcoming events on campus
- March 18, 2024 Review of EL Needs Assessment data, determine feedback to be giving to SSC for the 24-25 SPSA and ELPAC testing
- May 13, 2024 Review 23-24 School Year, feedback from SSC and event planning for 24-25 school year

Consideration of ELAC input was reviewed and discussed by SSC on April 9, 2024. ELAC gave three recommendations including additional support for newcomers during and after the school day, and beyond ELD time. The response from SSC was as follows: Landau will look into adding a second day weekly for newcomers to meet with teacher support - that will be based on staffing and need in 24-25; the district EL department provides numerous supports for families and students that are newcomers and the school will ensure follow-up to those families so they are aware of services, and as

part of the SPSA in Goal 1, activities 2 and 4, there is language written to support EL students outside the ELD.

Based on The evaluation of the implementation and effectiveness of the SPSA Actions and the review of the California School Dashboard, ELAC input, district benchmarks, and Panorama Survey Input, the SSC recommended the following in regards to the 24-25 SPSA:

- Maintain current positions and programs as in 23-24
- Add to the existing goal for Professional Development in Goal 1 to include additional curricular support for SPED teachers (per ATSI meetings)
- Add to Goal 3 to include SART meetings and recognition for improved attendance (per ATSI meetings)

2024-2025 School Year

SSC Election Dates and Results:

- Staff Classified and Certificated Nominations were solicited via email on August 9, 2024. Nominating themselves was Shelby Dean. Voting occurred through a Google Form and was due by 9/16/24. Three new staff member elected was Shelby Dean.
- Parent Nomination forms were posted via Parent Square as a Google Form on August 9, 2024 and due on August 16, 2024. The ballots were sent home in the same manner on 8/19/24 and due on 8/26/24. Four new parents were elected: Alicia Ford, Reanne Bowen-Velez, Crystal Quintana, and Rosario Davila.

SSC Meeting Dates and Topics:

- September 17, 2024 Review purpose of SSC, review bylaws, and elect officers. Review and update Title I components (Parent Engagement Policy, Title I compact)
- September 25, 2024 SSC Training
- October 10, 2024 Reviewed SBAC, STAR, and ELPAC data for discussion, reviewed current SPSA actions, revised SPSA and allocated additional funds or reallocated funds.
- Upcoming 24-25 meetings agendas not set

ELAC Meeting Dates and Topics:

- September 25, 2024 ELAC/SSC training
- October 15, 2024 Elect officers and review the purpose of ELAC

Resource Inequities

Briefly identify and describe any resource inequities identified as a result of the required needs assessment, as applicable.

Through our needs assessment, we identified a resource inequity within our Students with Disabilities group as well as our English Learner Progress Indicator. Based on 2023 CA School Dashboard results, our SWD students are performing 64.7 points below our All Students group in ELA and 62.7 below are All Students group in math. STAR test results indicate a continuing differential for SWD students in both reading and mathematics as well. Actions and expenditures were specifically focused at this student group targeting teacher PD. Landau's English Learners who progressed at least one level as measured by the ELPI decreased by 11.3% from 2022 to 2023. In addition, the number of students who decreased a level from 2022 to 2023 went up by 5.8%. No specific actions or expenditures were specifically focused on improving these outcomes for EL progress in the 23-24 plan. In our 24-25 plan, we have addressed both these inequities through specific actions in English Language Arts goal.

- SWD Goal 1 Continue to support SWD by ensuring that Special Education teachers receive targeted
 professional development to ensure rigorous, best first instruction aligned to the state standards in math and
 ELA. This will continue to include release days for SPED teachers to discuss instructional strategies and
 curriculum and to work with district SPED Teachers on Special Assignment along with the site Academic
 Coach to ensure the integration of rigorous skills into the classroom.
- English Learner Progress Goal 1: Our Academic Coach will support teachers during designated and
 integrated ELD in identifying opportunities to utilize appropriate strategies to increase reading, writing, and
 listening skills of our ELD students. Targeted PD during 2-1-2 days in addition to release days to support this
 work will be given.

Needs Assessment - Review of Performance

Based on a review of performance on the state indicators and local performance indicators included in the California School Dashboard, progress toward SPSA goals, local self-assessment tools, stakeholder input, or other information, what progress is the school proudest of, and how does the school plan to maintain or build upon that success? This may include identifying any specific examples of how past increases or improvements in services for student groups, including low-income students, English learners, and foster youth have led to improved performance for these students.

Suspension Rate Indicator - 2023-24 locally calculated data provided by the Student Services department indicates a rate of 0.0% at the time of plan writing.

ELA Indicator - 2023-24 STAR test results indicate improvement in reading throughout the year with 68.1% of all students showing typical growth on the Winter benchmark. Our ELL students are performing slightly below the all-students group by showing a growth rate of 66.7%. Data shows that 62.5% of our SWD are making typical reading growth this year which is an increase of 4.8% from last year's Winter benchmark. The STAR data shows that 33.1% of students projected to score at a level 3 or 4 on CAASPP compared to 24.9% in the 22-23 winter screening window; an increase of 8.2% (the SWD group are up 3%, ELs up 4.2%). STAR Early Literacy test results indicate 60.6% of the students are showing typical growth on the Winter assessment in comparison to 56.3% in the 22-23 school year; that is an improvement of 4.3%.

Math Indicator - Winter screening window STAR results showed improvement in mathematics with 58.9% of all students showing typical growth which is up 4.1% from last year. Our ELL students are showing 62.3% growth while non-ELs are at 53.4% growth. Also showing better typical growth is our SWD population with an increase from 35.8% last winter to 50.8% this winter. The winter STAR data shows that 25% of students are projected to score at a level 3 or 4 on CAASPP - this is an improvement from winter of 22-23 where only 18.5% were expected to be proficient. That is an increase of 6.5% from last school year. Our SWD group also improved in this projection matrix as well with a 9.5% increase in SBAC proficiency while our ELs improved 3.5%.

Reflections: Success

Supporting Actions:

To support students behaviorally the Administration, Behavior Para, Playworks Coach, School Counselor, and teachers work together to find alternate means of correction outside of suspension. This has resulted in zero suspensions this school year. There was an adjustment in the curriculum utilized by our Tier II intervention. The intervention teacher along with four bilingual aides delivered daily intervention to 192 students throughout in the Fall through the Spring in grades K-5 using Fountas and Pinnel along with supporting early literacy skills through the UFLI programs. They maintained progress monitoring throughout the school year and moved students in and out of the program as needed. Data shows that 76% of students in our pull-out intervention showed growth from the Fall to Winter Benchmarks. In addition, teachers are targeting their own students for after school intervention to remediate skills missing as diagnosed through classroom assessments - 106 students were invited to participate which was funded by the Expanded Learning Department. There was also a focus on increasing rigor through best first instruction with better alignment to SBAC claims and targets through professional development and monitoring by MTSS teams. Included with this was a targeted focus on tier 2 vocabulary in K-5 and integrating SBAC question stems into daily lessons in grades 3-5. The school received support days for all teachers to go through math lesson design with the Site Coach, administration, and PLCs to better diagnose and understand where their students are on the continuum of mathematical understanding in order to plan appropriate instruction to move students toward proficiency in the CCSS.

These supporting actions will continue for the 24-25 school year.

Referring to the California School Dashboard, identify: (a) any state indicator or local performance indicator for which overall performance was in the "Red" or "Orange" performance category or any areas that the school has determined need significant improvement based on review of state indicators, local performance indicators or other local indicators AND (b) identify any state indicator for which performance for any student group was two or more performance levels below the "all student" performance. What steps is the school planning to take to address these areas of low performance and performance gaps?

ELA Indicator - Landau has three student groups that are in the Low Performance level (orange) as per the 2023 CA Dashboard (EL, Hispanic, and SED) and one in the Very Low level (SWD) in ELA. In addition to this, our STAR data shows that there are significant gaps between our ELL students and All Student groups. Only 19.2% of EL's are projected to be proficient on the CAASPP in comparison to 33.1% of All Students. There is also a significant gap between our SWD students and our All Students groups. Only 15.8% of SWD's are projected to be proficient on the CAASPP in comparison to 33.1% of All Students.

Math Indicator - Landau has three student groups that are in the Low Performance level as per the 2023 CA Dashboard (EL, Hispanic, and SED) and one in the Very Low level (SWD) in math. Additionally, our STAR data shows there are significant gaps between our ELL students and All Student groups. Only 17.4% of EL's are projected to be proficient on the CAASPP in math in comparison to 25% of All Students. There is also a significant gap between our SWD students and our All Students groups. Only 15.8% of SWD's are projected to be proficient on the CAASPP in math comparison to 25% of All Students.

Chronic Absenteeism Indicator - Landau has three student groups that are in the Very Low Performance level as per the 2023 CA Dashboard (EL, Hispanic, and SED) with three more in the Low Performance level (homeless, SWD, white). Overall Chronic Absenteeism is at 35.1%, indicating that this is an area of need for our school. This has affected all our groups, White 34.6%, ELL at 37.4%, and SWD at 38.9%. Even though chronic absenteeism has decreased in the past year, it is still significantly impacting those students' academic performance.

Reflections: Identified Need

Supporting Actions

Focus on thoughtful and targeted strategies for ELL students during PLCs on meeting the needs of these students. To support our academic groups, continue tier 2 vocabulary and alignment to the standards and continue monitoring the rigor of instruction occurring during pull-out RSP as well as self-contained SDC classes. Continue to give targeted professional development with SPED teachers to better align curriculum. Additional collaboration time with district SPED department to support more rigorous instruction in the classrooms. Landau will take a more targeted approach during PLC's to track and improve or modify instruction for SWD. Landau will also take a more targeted approach to literacy in the 24-25 school year to include more complete phonics and vocabulary instruction for all grades TK-5.

To support chronic absenteeism, Landau will create and track attendance groups and celebrate students coming to school regularly and anchoring it to higher academic achievement. This tracking will be done by teachers. office staff, and administration to monitor attendance and provide support when needed through our School Attendance Review Team as well as the district SARB process.

2024-2025 Reflections as per October 10, 2024 SSC meeting:

Based on the 24-25 SBAC data, SWD continue to perform well below peers. Additional allocated funds will go to support SWD teachers to ensure they have the instructional materials to scaffold instruction to better service those students. As discussed in the meeting, there is also a need for teachers to better support literacy instruction due to the high number of students not proficient on the SBAC; allocations for teacher PD through conferences and teacher planning with instructional coaches will be made. In addition, to better track EL students, a new action will be created to better monitor achievement data.

Student Enrollment Enrollment By Student Group

Student Enrollment by Subgroup						
	Per	Percent of Enrollment		Number of Students		
Student Group	21-22	22-23	23-24	21-22	22-23	23-24
American Indian	0.16%	0.16%	0.17%	1	1	1
African American	2.23%	2.47%	2.08%	14	15	12
Asian	1.28%	1.97%	1.90%	8	12	11
Filipino	3.51%	4.28%	4.84%	22	26	28
Hispanic/Latino	83.57%	81.91%	82.01%	524	498	474
Pacific Islander	0.16%	0%	0.35%	1	0	2
White	7.50%	8.22%	7.27%	47	50	42
Multiple/No Response	1.59%	0.99%	1.38%	10	6	8
		Total Enrollment			608	578

Student Enrollment Enrollment By Grade Level

Student Enrollment by Grade Level						
Overda		Number of Students				
Grade	21-22	23-24				
Kindergarten	117	100	73			
Grade 1	106	97	83			
Grade 2	103	105	96			
Grade3	89	105	101			
Grade 4	106	96	106			
Grade 5	106	105	97			
Total Enrollment	627	608	578			

Student Enrollment English Learner (EL) Enrollment

English Learner (EL) Enrollment						
2, 1, 12	Number of Students			Percent of Students		
Student Group	21-22	22-23	23-24	21-22	22-23	23-24
English Learners	246	240	208	32.60%	39.2%	36.0%
Fluent English Proficient (FEP)	62	51	58	11.80%	9.9%	10.0%
Reclassified Fluent English Proficient (RFEP)				15.3%		

Student Population

The 2023 California School Dashboard provides parents and educators with meaningful information on school and district progress so they can participate in decisions to improve student learning.

The California School Dashboard goes beyond test scores alone to provide a more complete picture of how schools and districts are meeting the needs of all students. To help parents and educators identify strengths and areas for improvement, California reports how districts, schools (including alternative schools), and student groups are performing across state and local measures.

This section provides information about the school's student population.

2022-23 Student Population						
Total Enrollment	Foster Youth					
608 98.2		39.5	0.8			
Total Number of Students enrolled in Landau Elementary School.	Students who are eligible for free or reduced priced meals; or have parents/guardians who did not receive a high school diploma.	Students who are learning to communicate effectively in English, typically requiring instruction in both the English	Students whose well being is the responsibility of a court.			

2022-23 Enrollment for All Students/Student Group						
Student Group Total Percentage						
English Learners	240	39.5				
Foster Youth	5	0.8				
Homeless	102	16.8				
Socioeconomically Disadvantaged	597	98.2				
Students with Disabilities	85	14				

courses.

Language and in their academic

Enrollment by Race/Ethnicity						
Student Group Total Percentage						
African American	15	2.5				
American Indian	1	0.2				
Asian	12	2				
Filipino	26	4.3				
Hispanic	498	81.9				
Two or More Races	6	1				
White	50	8.2				

Conclusions based on this data:

1.

Overall Performance

The 2023 California School Dashboard provides parents and educators with meaningful information on school and district progress so they can participate in decisions to improve student learning.

The California School Dashboard goes beyond test scores alone to provide a more complete picture of how schools and districts are meeting the needs of all students. To help parents and educators identify strengths and areas for improvement, California reports how districts, schools (including alternative schools), and student groups are performing across state and local measures.

Performance on state measures, using comparable statewide data, is represented by one of five colors. The performance level (color) is not included when there are fewer than 30 students in any year. This is represented using a greyed out color dial with the words "No Performance Color."



Lowest Performance





Highest Performance

Blue

2023 Fall Dashboard Overall Performance for All Students

Academic Engagement Academic Performance Conditions & Climate English Language Arts Chronic Absenteeism **Suspension Rate** Red Orange **Mathematics** Orange **English Learner Progress**

Conclusions based on this data:

1.

Academic Performance English Language Arts

The 2023 California School Dashboard provides parents and educators with meaningful information on school and district progress so they can participate in decisions to improve student learning.

The California School Dashboard goes beyond test scores alone to provide a more complete picture of how schools and districts are meeting the needs of all students. To help parents and educators identify strengths and areas for improvement, California reports how districts, schools (including alternative schools), and student groups are performing across state and local measures.

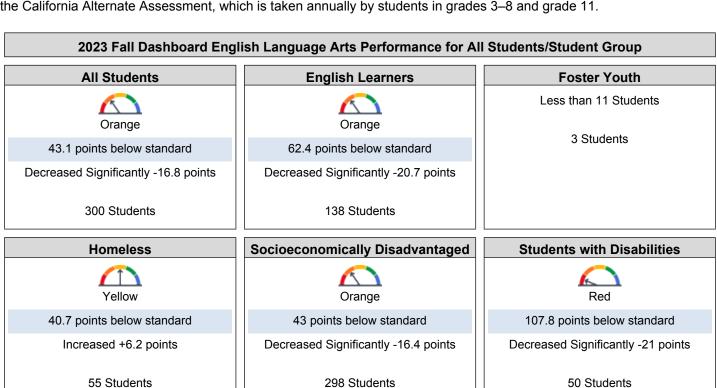
Performance on state measures, using comparable statewide data, is represented by one of five colors. The performance level (color) is not included when there are fewer than 30 students in any year. This is represented using a greyed out color dial with the words "No Performance Color."



This section provides number of student groups in each level.



This section provides a view of how well students are meeting grade-level standards on the English Language Arts assessment. This measure is based on student performance on either the Smarter Balanced Summative Assessment or the California Alternate Assessment, which is taken annually by students in grades 3–8 and grade 11.



2023 Fall Dashboard English Language Arts Performance by Race/Ethnicity

African American

Less than 11 Students

8 Students

American Indian

No Performance Color
0 Students

Asian

Less than 11 Students

5 Students

Filipino

9.8 points above standard

12 Students

Hispanic

Orange

49.6 points below standard

Decreased Significantly - 19.2 points

249 Students

Two or More Races

Less than 11 Students

6 Students

Pacific Islander

No Performance Color

0 Students

White

30.7 points below standard

Decreased Significantly - 21.8 points

20 Students

This section provides additional information on distance from standard for current English learners, prior or Reclassified English learners, and English Only students in English Language Arts.

2023 Fall Dashboard English Language Arts Data Comparisons for English Learners

Current English Learner

83.4 points below standard

Decreased -13.1 points

113 Students

Reclassified English Learners

32.5 points above standard

Decreased -11.8 points

25 Students

English Only

35.8 points below standard

Decreased Significantly -21 points

143 Students

Conclusions based on this data:

1.

Academic Performance Mathematics

The 2023 California School Dashboard provides parents and educators with meaningful information on school and district progress so they can participate in decisions to improve student learning.

The California School Dashboard goes beyond test scores alone to provide a more complete picture of how schools and districts are meeting the needs of all students. To help parents and educators identify strengths and areas for improvement, California reports how districts, schools (including alternative schools), and student groups are performing across state and local measures.

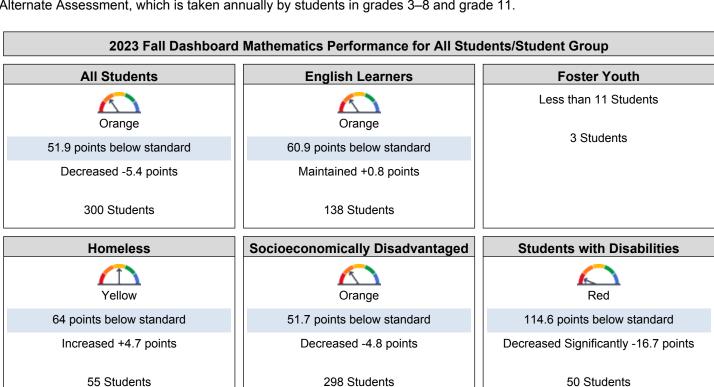
Performance on state measures, using comparable statewide data, is represented by one of five colors. The performance level (color) is not included when there are fewer than 30 students in any year. This is represented using a greyed out color dial with the words "No Performance Color."



This section provides number of student groups in each level.

2023 Fall Dashboard Mathematics Equity Report					
Red	Orange	Yellow	Green	Blue	
1	3	1	0	0	

This section provides a view of how well students are meeting grade-level standards on the Mathematics assessment. This measure is based on student performance either on the Smarter Balanced Summative Assessment or the California Alternate Assessment, which is taken annually by students in grades 3–8 and grade 11.



2023 Fall Dashboard Mathematics Performance by Race/Ethnicity

Filipino African American American Indian Asian Less than 11 Students Less than 11 Students 10.2 points above standard No Performance Color 12 Students 10 Students 5 Students 0 Students **Hispanic Two or More Races** Pacific Islander White Less than 11 Students Less than 11 Students 17.6 points below standard Maintained -0.1 points 6 Students 0 Students 58.6 points below standard 20 Students Decreased -5.7 points

This section provides additional information on distance from standard for current English learners, prior or Reclassified English learners, and English Only students in mathematics

Conclusions based on this data:

249 Students

1.

Academic Performance English Learner Progress

The 2023 California School Dashboard provides parents and educators with meaningful information on school and district progress so they can participate in decisions to improve student learning.

The California School Dashboard goes beyond test scores alone to provide a more complete picture of how schools and districts are meeting the needs of all students. To help parents and educators identify strengths and areas for improvement, California reports how districts, schools (including alternative schools), and student groups are performing across state and local measures.

Performance on state measures, using comparable statewide data, is represented by one of five colors. The performance level (color) is not included when there are fewer than 30 students in any year. This is represented using a greyed out color dial with the words "No Performance Color."

This section provides a view of the percentage of current EL students making progress towards English language proficiency or maintaining the highest level.

2023 Fall Dashboard English Learner Progress Indicator

Red 38.8% making progress towards English language proficiency Number of EL Students: 183 Students Performance Level: 2

This section provides a view of the percentage of current EL students who progressed at least one ELPI level, maintained ELPI level 4, maintained lower ELPI levels (i.e., levels 1, 2L, 2H, 3L, or 3H), or decreased at least one ELPI Level.

2023 Fall Dashboard Student English Language Acquisition Results						
Decreased One ELPI Level	Maintained ELPI Level 1, 2L, 2H, 3L, or 3H	Maintained ELPI Level 4	Progressed At Least One ELPI Level			
40	72	2	69			

Conclusions	based	on this	data
1.			

Academic Engagement Chronic Absenteeism

The 2023 California School Dashboard provides parents and educators with meaningful information on school and district progress so they can participate in decisions to improve student learning.

The California School Dashboard goes beyond test scores alone to provide a more complete picture of how schools and districts are meeting the needs of all students. To help parents and educators identify strengths and areas for improvement, California reports how districts, schools (including alternative schools), and student groups are performing across state and local measures.

Performance on state measures, using comparable statewide data, is represented by one of five colors. The performance level (color) is not included when there are fewer than 30 students in any year. This is represented using a greyed out color dial with the words "No Performance Color."



This section provides number of student groups in each level.

2023 Fall Dashboard Chronic Absenteeism Equity Report						
Red	Orange	Yellow	Green	Blue		
3	3	0	0	0		

This section provides information about the percentage of students in kindergarten through grade 8 who are absent 10 percent or more of the instructional days they were enrolled.

2023 Fall Dashboard Chronic Absenteeism for All Students/Student Group

All Students



Red

33.5% Chronically Absent

Increased 2.7

641 Students

English Learners



Red

32.8% Chronically Absent

Increased 1.7

253 Students

Foster Youth

14.3% Chronically Absent

0

14 Students

Homeless



Orange

37.9% Chronically Absent

Declined -1.5

124 Students

Socioeconomically Disadvantaged



Red

33.5% Chronically Absent

Increased 2.7

630 Students

Students with Disabilities



Orange

36.9% Chronically Absent

Declined -2.1

111 Students

2023 Fall Dashboard Chronic Absenteeism by Race/Ethnicity

African American	American Indian	Asian	Filipino
42.3% Chronically Absent	Less than 11 Students	16.7% Chronically Absent	15.4% Chronically Absent
Increased 9	2 Students	0	Increased 2.3
26 Students		12 Students	26 Students
Hispanic	Two or More Races	Pacific Islander	White
Hispanic	Two or More Races Less than 11 Students	Pacific Islander Less than 11 Students	White
Hispanic Red	Less than 11 Students	Less than 11 Students	White Orange
Red	Less than 11 Students	Less than 11 Students	Orange

Conclusions based on this data:

1.

Conditions & Climate Suspension Rate

The 2023 California School Dashboard provides parents and educators with meaningful information on school and district progress so they can participate in decisions to improve student learning.

The California School Dashboard goes beyond test scores alone to provide a more complete picture of how schools and districts are meeting the needs of all students. To help parents and educators identify strengths and areas for improvement, California reports how districts, schools (including alternative schools), and student groups are performing across state and local measures.

Performance on state measures, using comparable statewide data, is represented by one of five colors. The performance level (color) is not included when there are fewer than 30 students in any year. This is represented using a greyed out color dial with the words "No Performance Color."



This section provides number of student groups in each level.

2023 Fall Dashboard Suspension Rate Equity Report					
Red	Orange	Yellow	Green	Blue	
0	0	0	0	6	

This section provides information about the percentage of students in kindergarten through grade 12 who have been suspended at least once in a given school year. Students who are suspended multiple times are only counted once.

2023 Fall Dashboard Suspension Rate for All Students/Student Group

All Students



Blue

0% suspended at least one day

Maintained 0 656 Students

English Learners



Blue

0% suspended at least one day

Maintained 0 256 Students

Foster Youth

0% suspended at least one day

16 Students

Homeless



Blue

0% suspended at least one day

Maintained 0 128 Students

Socioeconomically Disadvantaged



Blue

0% suspended at least one day

Maintained 0 644 Students

Students with Disabilities



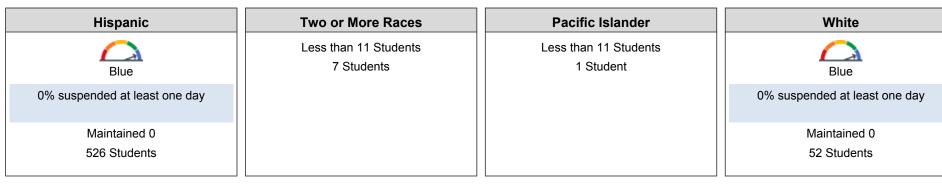
Blue

0% suspended at least one day

Maintained 0 115 Students

2023 Fall Dashboard Suspension Rate by Race/Ethnicity

African American	American Indian	Asian	Filipino
0% suspended at least one day	Less than 11 Students 2 Students	0% suspended at least one day	0% suspended at least one day
Maintained 0 29 Students		12 Students	Maintained 0 27 Students



Conclusions based on this data:

1.

Annual Review and Update

SPSA Year Reviewed: 2023-24

Goal 1 - Increased Academic Achievement

All students at Landau Elementary School will increase grade level proficiency in standards in the core academic subjects: English language arts, math, social studies and science. EL students will also increase in their English proficiency.

Annual Measurable Outcomes

Metric/Indicator

Expected Outcomes

Actual Outcomes

California School Dashboard Academic Indicator for English
Language Arts
All Students (ALL)
English Learners (EL)
Hispanic (Hisp)
African American (AA)
Socioeconomically Disadvantaged
(SED)
Students with Disabilities (SWD)

St. Group	Color	DFS/Percentag e	Change
All	Yellow	23.4 points below standard	+3 points
EL	Yellow	38.7 points below standard	+3 points
Hisp	Yellow	27.4 points below standard	+3 points
SED	Yellow	23.6 points below standard	+3 points
SWD	Orange	83.8 points below standard	+3 points

St. Group	Color	DFS/Percentage	Change
All	Orange	43.1 points below standard	Decreased Significantly - 16.8 points
EL	Orange	62.4 points below standard	Decreased Significantly - 20.7 points
Hisp	Orange	49.6 points below standard	Decreased Significantly - 19.2 points
AA			Less than 11 Students
SED	Orange	43 points below standard	Decreased Significantly - 16.4 points
SWD	Red	107.8 points below standard	Decreased Significantly - 21 points

California School Dashboard -Academic Indicator for Mathematics All Students (ALL) English Learners (EL) Hispanic (Hisp) African American (AA) Socioeconomically Disadvantaged (SED) Students with Disabilities (SWD)

St. Group	Color	DFS/Percentag e	Change
All	Yellow	43.5 points below standard	+3 points
EL	Yellow	58.7 points below standard	+3 points
Hisp	Yellow	49.9 points below standard	+3 points
SED	Yellow	43.9 points below standard	+3 points
SWD	Orange	94.9 points below standard	+3 points

St. Group	Color	DFS/Percentage	Change
All	Orange	51.9 points below standard	Decreased - 5.4 points
EL	Orange	60.9 points below standard	Maintained +0.8 points
Hisp	Orange	58.6 points below standard	Decreased - 5.7 points

Metric/Indicator	Expected	Outcomes			Actual O	utcomes	
				AA			Less than 11 Students
				SED	Orange	51.7 points below standard	Decreased - 4.8 points
				SWD	Red	114.6 points below standard	Decreased Significantly - 16.7 points
California Science Test - Percent of Students Who Meet or Exceed Standard Grade 5	California Science Test - P Meet or Exceed Standard Grade 5 - 30%		nts Who	California Science Exceed Standard		nt of Students Who 0.18%	Meet or
California School Dashboard – English Learner Progress Indicator	Color	DFS/Percentage	Change		Color	DFS/Percentage	Change
(ELPI)	English Learner Progress Indicator			English Learner Progress Indicator	Red	38.8%	Decreased - 10.2%
English Learner Redesignated Fluent English Proficient (RFEP) Reclassification Rate	English Learner Redesigna Proficient (RFEP) Reclass			English Learner I Reclassification I		Fluent English Prof	icient (RFEP)
3rd Grade Smarter Balanced Assessment Consortium English Language Arts (SBAC ELA) Results All Students (ALL)	3rd Grade Smarter Balanced Assessment Consortium English Language Arts (SBAC ELA) Results. (Percent of Students who Met or Exceeded Standard) (+.5%) ELA - 41.87%			Language Arts (S	SBAC ELA) Res	sessment Consort sults. r Exceeded Standa	_
Williams Textbook/Materials Compliance	Williams Textbook/Materia	ls Compliance -	100%	Williams Textboo	ok/Materials Co	mpliance - 100%	

Strategies/Activities for Goal 1

Planned Actions/Services	Actual Actions/Services	Proposed Expenditures	Estimated Actual Expenditures
Technology for instruction. Provide the teachers additional materials to support and enhance curricular experiences for students. Provide online management for devices as well as interportion.	Site Licenses purchased for: Renaissance Learning, Lumos Learning, Breakout EDU - License and Expansion Pack, Bluum Stem Cam Visual Presenter Technology Paraprofessional at 5.75 hours	Site licenses for online programs 5000-5999: Services And Other Operating Expenditures LCFF 7800	Site licenses for online programs 5000-5999: Services And Other Operating Expenditures LCFF 8897
		Salary - Paraprofessional - Technology Support @ 5.75 hours (STEM support for curriculum planning) 2000-2999: Classified Personnel Salaries Title I 27104	Salary - Paraprofessional - Technology Support @ 5.75 hours (STEM support for curriculum planning) 2000-2999: Classified Personnel Salaries Title I 22400
		Benefits - Paraprofessional - Technology Support 3000-3999: Employee Benefits Title I 10560	Benefits - Paraprofessional - Technology Support 3000-3999: Employee Benefits Title I 8770
		Technology supplies for instruction 4000-4999: Books And Supplies LCFF 1000	Technology supplies for instruction 4000-4999: Books And Supplies LCFF 600
Faithful and consistent implementation of effective scientifically research-based instructional strategies, which include explicit skill strategies of:	Technology supplies: Talking tiles voice recorders, Dell Laptops for teachers, Laptop Insurance. Various teaching materials: Ventris	Instructional Materials and Supplies 4000-4999: Books And Supplies Title I 39560	Instructional Materials and Supplies 4000-4999: Books And Supplies Title I 23360
direct instruction, early literacy strategies, process writing, thinking maps, conceptual math, and EL instruction. Materials will be	Learning- UFLI teaching manuals, Pocket writing folders, Early Lit Word Magnets and materials to support, headphones, books,	Instructional Materials and Supplies 4000-4999: Books And Supplies	Instructional Materials and Supplies 4000-4999: Books And Supplies

Planned Actions/Services	Actual Actions/Services	Proposed Expenditures	Estimated Actual Expenditures
purchased to support the implementation of these strategies (which could include, but not limited to paper, ink, writing instruments, manipulatives, minor instructional technology, and student novels).	Easel Pads, Copy paper, Mirrors for Kid Lips phonemic awareness	LCFF 40413	LCFF 38223
Professional Development for teachers. Teachers will have the opportunity to participate in local conferences as well as build capacity within their own grade level or Multi-tiered System of Support (vertical teams) Professional Learning Communities outside the school setting and/or designated work hours. Teachers will be able to meet as a PLC as requested outside of the work day. To support SWD, ensure that Special Education teachers receive targeted professional development to ensure rigorous, best first instruction aligned to the state standards in math and ELA. This would include release days for	1st Grade, 2nd Grade, 3rd Grade, 4th Grade, and 5th Grade, SPED. Days were utilized for curriculum alignment with claims and targets	Teacher PLC Planning and Professional Development - Including SPED 1000-1999: Certificated Personnel Salaries LCFF 5000	Teacher PLC Planning and Professional Development - Including SPED 1000-1999: Certificated Personnel Salaries LCFF 1220
	Stipend for MTSS leads (4 in total), to support vertical collaboration with academics and SEL initiatives	Teacher PLC planning and Professional Development - Benefits 3000-3999: Employee Benefits LCFF 1302	Teacher PLC planning and Professional Development - Benefits 3000-3999: Employee Benefits LCFF 75
		Conferences 5800: Professional/Consulting Services And Operating Expenditures LCFF 1000	Conferences 5800: Professional/Consulting Services And Operating Expenditures LCFF 0
SPED teachers to discuss instructional strategies and curriculum.		Teacher PLC - Multi-Tiered System of Support PLC Leads - 4 @ \$500 each. 1000-1999: Certificated Personnel Salaries LCFF 2000	Teacher PLC - Multi-Tiered System of Support PLC Leads - 4 @ \$500 each. 1000-1999: Certificated Personnel Salaries LCFF 2000
		Benefits - Teacher PLC - Multi- Tiered System of Support PLC Leads - 4 @ \$500 each	Benefits - Teacher PLC - Multi- Tiered System of Support PLC Leads - 4 @ \$500 each

Planned Actions/Services	Actual Actions/Services	Proposed Expenditures	Estimated Actual Expenditures
		3000-3999: Employee Benefits LCFF 521	3000-3999: Employee Benefits LCFF 120
		Sub costs for SPED teacher PD days if occurring during the school day (enough to cover for 5 subs) 1000-1999: Certificated Personnel Salaries LCFF 900	Sub costs for SPED teacher PD days if occurring during the school day (enough to cover for 5 subs) 1000-1999: Certificated Personnel Salaries LCFF 1000
Bilingual aides will support students during the designated ELD instructional block. In addition, the aides will work with all students (K-5) during the English	ith all	Bilingual Aides - Salary 2000-2999: Classified Personnel Salaries LCFF 50986	Bilingual Aides - Salary 2000-2999: Classified Personnel Salaries LCFF 56138
Language Arts intervention program.		Bilingual Aides - Benefits 3000-3999: Employee Benefits LCFF 17848	Bilingual Aides - Benefits 3000-3999: Employee Benefits LCFF 15233
		Bilingual Aides - Salary 2000-2999: Classified Personnel Salaries Title I 13310	Bilingual Aides - Salary 2000-2999: Classified Personnel Salaries Title I 14016
		Bilingual Aides - Benefits 3000-3999: Employee Benefits Title I 5038	Bilingual Aides - Benefits 3000-3999: Employee Benefits Title I 3944
Provide enrichment experiences for all students. Activities include providing art to all students by contracting a local artist and curricular-based field trips for TK-5. This strategy also includes	Expenses included: • Art consultant on Tuesdays and Thursdays servicing all students in TK-5	Consultant fees for art class 5800: Professional/Consulting Services And Operating Expenditures LCFF	Consultant fees for art class 5800: Professional/Consulting Services And Operating Expenditures LCFF

Planned Actions/Services	Actual Actions/Services	Proposed Expenditures	Estimated Actual Expenditures				
providing supervision for trips outside the school day that align to the curriculum.	utside the school day that align to Consultant	Art supplies 4000-4999: Books And Supplies LCFF 750	Art supplies 4000-4999: Books And Supplies LCFF 702				
		TK-5 Field Trips 5800: Professional/Consulting Services And Operating Expenditures LCFF 5000	TK-5 Field Trips 5800: Professional/Consulting Services And Operating Expenditures LCFF 4952				
		Field trip supervision outside of school day 1000-1999: Certificated Personnel Salaries LCFF 2000	Field trip supervision outside of school day 1000-1999: Certificated Personnel Salaries LCFF				
					Benefits 3000-3999: Employee Ber LCFF 521	3000-3999: Employee Benefits LCFF	Benefits 3000-3999: Employee Benefits LCFF 0
			Supervision for field trips - outside of school day 2000-2999: Classified Personnel Salaries LCFF 500	Supervision for field trips - outside of school day 2000-2999: Classified Personnel Salaries LCFF 320			
		Benefits - Supervision for field trips - outside of school day 3000-3999: Employee Benefits LCFF 201	Benefits - Supervision for field trips - outside of school day 3000-3999: Employee Benefits LCFF 125				
Student data and testing support for all students. The main goal would be to provide information to	Stipend paid to one teacher for being the Site Testing Coordinator. Duties included attending district	Stipend - Data & Testing Support	Stipend - Data & Testing Support				

Planned Actions/Services	Actual Actions/Services	Proposed Expenditures	Estimated Actual Expenditures
the school regarding current testing data to use to make instructional decisions.	meetings and informing teachers of ELPAC and SBAC duties.	1000-1999: Certificated Personnel Salaries LCFF 3000	1000-1999: Certificated Personnel Salaries LCFF 3000
		Benefits - Stipend for Data and Testing Support 3000-3999: Employee Benefits LCFF 781	Benefits - Stipend for Data and Testing Support 3000-3999: Employee Benefits LCFF 752
Provide intervention opportunities for students. This could occur during the school day or after school. After school intervention will be funded by the district's Expanded Learning office.	Approximately 250 students attended small group, after school intervention in both ELA and math. Classroom teachers and support staff planned and delivered instruction based on assessment data and student need. The Expanded Learning office funded this program, therefore there are not expenditures listed.		

Analysis

Describe the overall implementation of the strategies/activities and the overall effectiveness of the strategies/activities to achieve the articulated goal.

Landau focused efforts on increasing rigor in the classroom by engaging PLCs (including SPED teachers) with in-depth training and monitoring of aligning claims, targets, and question stems to the current curriculum. Teachers in grades 3-5 were provided online access to SBAC-aligned ELA and math questions (Lumos) to support and help integrate the expectations of rigorous instruction and to provide students additional experiences with the technology features of the SBAC. In addition, a continued focus of MTSS took place with vertical teams in both academics and SEL. Leads guided groups discussing SBAC/STAR data, literacy, best practices in tier I instruction in ELA and math, tier 2 vocabulary practices, positive discipline systems, and Universal Design for Learning (to name a few). Each MTSS vertical team met six times throughout the school year. The main reason for the focus on rigor and directed focus in MTSS teams is the 10.8% decline in the ELA SBAC scores from 21-22 to 22-23. SBAC from 2022 shows that 41.4% of students were proficient in ELA and 30.5% in math in comparison to 2023 with only 30.5% proficient in ELA and 30.6% in math. With these current actions in place, 2023-24 STAR test results indicate improvement in reading throughout the year with 68.1% of all students showing typical growth on the Winter benchmark which is up 6.4% from the same time last year. Our ELL students are performing slightly below the all-students group by showing a growth rate of 66.7%. Data shows that 62.5% of our SWD are making typical reading growth this year which is an increase of 4.8% from last year's Winter benchmark. The STAR data shows that 33.1% of students are projected to score at a level 3 or 4 on CAASPP in ELA compared to 24.9% in the 22-23 winter screening window; an increase of 8.2% (the SWD group are up 3%, ELs up 4.2%). STAR Early Literacy test results indicate 60.6% of the students are showing typical growth on the Winter assessment in compared to 56.3% in the 22-23 school year; that is an improvement of 4.3%

funded Intervention Teacher and 7-hour bilingual aide. Landau supplemented this program by adding additional bilingual aides to provide intervention groups for 3.75 or 5.75 hours daily following the same district-funded program as the Intervention Teacher. Additional interventions were put in place starting during the 2nd trimester. The after-school intervention was substantial this year. There were 106 students who participated in one or more sessions that focused on math and ELA skills. Those classes were led by either the homeroom teacher or classified personnel who worked closely with the teacher to provide data-driven interventions. The majority of those students showed a slow, but steady growth with additional STAR measures as required. Because those students have significant learning delays, their data points are significantly below that of their peers which would not register as "typical growth" in the STAR data.

Teachers have the opportunity for additional planning and data meetings throughout the school year. Teachers in grades 1-5 utilized this time for planning with the writing program, intervention planning, and making instructional decisions based on assessments as evidenced by their PLC agendas. Some grade levels opted to work outside of the school day and were compensated for their time while others opted for release days.

Landau continued with on-site programs for robotics and art. The focus of the Technology Support Para was to provide enrichment and exposure to all students in coding and VR which align to 21st century college and career-ready skills. This staff member did lessons with all classes TK-5 every other week. The focus of the lessons was mainly coding with robotics and Little Bits (intro to electronics) and enhancing the curriculum with VR experiences. Teachers reported a favorable opinion of student engagement with 90% reporting very high student engagement during robotics class. Teachers also appreciated the problem-solving (60%) and collaboration (60%) that robotics provided their students. An after-school Robotics class was offered twice this year which serviced a total of forty 4th and 5th graders. Art classes were provided to all students TK-5 every 4 weeks. Students had the opportunity to use different mediums while creating landscapes and learning about topics such as perspective. The art instructors also integrated cultural art lessons as it reflected the students that attend Landau. In a survey given to the students, 85% of our students enjoy or enjoy attending art class. Their top reasons are enjoyment of the projects (65%), they enjoy the instruction (64%), and they enjoy that they get to use different materials to create art (65%). Student engagement was high in these two enrichment classes with zero behavior referrals being given by either instructor. Another enrichment opportunity was for field trips. The following field trips have been scheduled this year, the Living Desert Zoo, a visit to the farm in Banning, a local museum, a trip to the McCallum Theater, and Hiking in Indian Canyons.

Briefly describe any major differences between the intended implementation and/or the budgeted expenditures to implement the strategies/activities to meet the articulated goal.

There were a few differences between intended and actual expenditures this school year. All staff received a 4.5% raise which resulted in some diversion of funds in Title I to cover the cost such as in materials and supplies. There was also a decline in the actual funding of additional stipends for teachers to work outside the school day within their PLCs. This important work still did occur, but most teachers and grade levels preferred to ask for sub days and work within their work day instead of meeting outside the school day. There was also money budgeted for outside conferences and professional development which went unused. Teachers preferred to utilize the district trainings offered and were paid through the departments within Educational Services.

Describe any changes that will be made to this goal, the annual outcomes, metrics, or strategies/activities to achieve this goal as a result of this analysis. Identify where those changes can be found in the SPSA.

Landau will continue to fund the programs as in the 23-24 SPSA which include a focus on instruction, enrichment, interventions, and MTSS topics. Continue to fund three Bilingual Paraprofessionals out of the site categorical budget, as the district will continue to fund one 7-hour bilingual aide.

Budget estimates and proposed expenditures will be made more accurate and more specific wherever possible.

We will continue to refine and discuss our tiered-response MTSS framework for academics to facilitate ongoing growth in school systems that support each student. This work is important for addressing student needs and ensuring progress and success at school.

The 2023 Summative CAASPP results revealed that the "all student" group performed significantly below the standard in both ELA and Math. In ELA we will begin to address best practices for literacy instruction and focus on phonics and morphology; professional development time will need to be set aside for this work. We will continue monitoring rigorous instruction through SBAC claims, targets, and question stems in ELA and Math while integrating Universal Design for Learning to better cater to all learners (targeting EL and SPED). Support can be given within the PLC, district academic coaches, and professional development.

Based on the 2023 California School Dashboard Indicators and Star 2022-23 assessments, both SWD and EL student subgroups continue to struggle to perform at the same proficiency rate as their peers. As a result, we will continue to outline actions that we will take to close the achievement gap for SWD and EL students.

Based on the need to supplement our ELA curriculum and address student needs in writing, as evidenced by the 2023 CA School Dashboard Indicators - we will implement actions and services to support this goal. We will focus on working with the teachers to establish best practices and provide coaching opportunities to support that work. Landau will continue to provide opportunities for interventions during the school day with the support of an Intervention teacher and a team of bilingual aides. The after-school intervention will continue for math and ELA to target specific skills students the teachers determine are lacking based on STAR testing and teacher-made assessments; this intervention is currently and will continue to be financed by the district's Expanded Learning.

For reading instruction in grades TK-5, we will continue the work with early literacy by supporting our students with a research-based supplemental curriculum, complementing PSUSD's ongoing efforts in this area. This approach will ensure our students develop the essential foundational skills required for structured literacy.

Based on the positive feedback from teachers and students, Landau will continue to provide enrichment opportunities in the areas of coding and the arts to prepare students for 21st-century learning.

Annual Review and Update

SPSA Year Reviewed: 2023-24

Goal 2 – Parent Engagement

Landau's objective is for parents, staff, and community members to participate in the school learning community. We will foster parent engagement in our school community which will lead to better parent involvement in school activities such as ELAC, School Site Council and P.T.G. We will also continue to involve parents, staff and community in our family nights such as Back to School Night, Parent Education Nights, Cultural Event Nights, Movie Nights, and Oktoberfest. As part of this goal, we will also make efforts to educate students and parents of the effects of absenteeism on education.

Expected Outcomes

Annual Measurable Outcomes

Metric/Indicator

Weth terminicator	Expected Outcomes	Actual Outcomes
Parent Participation in Stakeholder Input Processes	Parent Participation in Stakeholder Input Processes - 200 completed surveys	Parent Participation in Stakeholder Input Processes - 151 completed surveys
Family School Connectedness via Panorama Family Climate Survey All Students (ALL) Hispanic (Hisp) African American (AA)	Family School Connectedness via Panorama Family Climate Survey All Students (ALL) - 88% Hispanic (Hisp) - 93%	Family School Connectedness via Panorama Family Climate Survey All Students (ALL) - 92% Hispanic (Hisp) - 93%
Climate of Support for Academic Learning via Panorama Family Climate Survey All Students (ALL) Hispanic (Hisp) African American (AA)	Climate of Support for Academic Learning via Panorama Family Climate Survey All Students (ALL) - 92% Hispanic (Hisp) - 96%	Climate of Support for Academic Learning via Panorama Family Climate Survey All Students (ALL) - 93% Hispanic (Hisp) - 94%
Number of Attendees Attending 1 or more school/parent center sponsored events at site	Number of Parent Attendees attending 1 or more site/parent center sponsored events - 2500	Number of Parent Attendees attending 1 or more site/parent center sponsored events - 2250

Actual Outcomes

Strategies/Activities for Goal 2

Planned Actions/Services	Actual Actions/Services	Proposed Expenditures	Estimated Actual Expenditures
Establish a Parent Education Committee to create opportunities for parents to feel connected to the school and help organize parent education events. Offer translation for all parent activities which	Stipends were paid for two Parent Education Committee members. Translation services were paid for one staff member who worked 3.75 hours - extra duty was needed for conferences.	Classified Extra Duty including translating and daycare 2000-2999: Classified Personnel Salaries Title I Part A: Parent Involvement 1157	Classified Extra Duty including translating and daycare 2000-2999: Classified Personnel Salaries Title I Part A: Parent Involvement 1000
includes, but is not limited to parent conferences, parent education nights, SSC, ELAC, and all after school events. Offer daycare opportunities for parents		Classified Extra Duty - fringes 3000-3999: Employee Benefits Title I Part A: Parent Involvement 167	Classified Extra Duty - fringes 3000-3999: Employee Benefits Title I Part A: Parent Involvement 389
during parent education events.	Actions/Services Stipends were paid for two Parent Education Committee members. Translation Services were paid for one staff member who worked 3.75 hours - extra duty was needed for conferences. d to ent ELAC, and Offer parents	Materials and Supplies for parent meetings and events 4000-4999: Books And Supplies Title I Part A: Parent Involvement 844	Materials and Supplies for parent meetings and events 4000-4999: Books And Supplies Title I Part A: Parent Involvement 0
		Stipends for Parent Education Committee (2 teachers at \$1500 each) 1000-1999: Certificated Personnel Salaries LCFF 3000	Stipends for Parent Education Committee (2 teachers at \$1500 each) 1000-1999: Certificated Personnel Salaries LCFF 3000
		Benefits Stipends 3000-3999: Employee Benefits LCFF 781	Benefits Stipends 3000-3999: Employee Benefits LCFF 751
		Extra duty custodial and food services for weekend parent events 2000-2999: Classified Personnel Salaries Title I Part A: Parent Involvement	Extra duty custodial and food services for weekend parent events 2000-2999: Classified Personnel Salaries Title I Part A: Parent Involvement

Planned Actions/Services	Actual Actions/Services	Proposed Expenditures	Estimated Actual Expenditures
		500	0
		Benefits for classified 3000-3999: Employee Benefits Title I Part A: Parent Involvement 201	Benefits for classified 3000-3999: Employee Benefits Title I Part A: Parent Involvement 0
		Teacher Stipends for participation in parent education events after hours 1000-1999: Certificated Personnel Salaries LCFF 5000	Teacher Stipends for participation in parent education events after hours 1000-1999: Certificated Personnel Salaries LCFF 1000
		Benefits 3000-3999: Employee Benefits LCFF 1302	Benefits 3000-3999: Employee Benefits LCFF 250

Analysis

Describe the overall implementation of the strategies/activities and the overall effectiveness of the strategies/activities to achieve the articulated goal.

The focus of the Parent Committee was to schedule and lead academic parent nights during each trimester and focus on supporting the ELAC this year. Three events were scheduled this year which included literacy, math, and integrating ELA and math with robotics. The PTG held an informational meeting in September and held three more meetings throughout the year. A new board was established. They successfully participated in the school-wide Oktoberfest, held one movie night, held a holiday craft night in December, and supported the school with delivering items weekly from the school store. A member of the Parent Committee also helped the ELAC this school year by organizing two additional events (Hispanic Heritage Night and Glow Dance) and secure a DLAC representative. They generated interest by sending home flyers and recruiting key parents. Translating services were offered and utilized during Trimester 1 and 2 conferences. There were approximately 186 occurrences when parents used a translator. Translating services were also offered during parent events, Title I, and SSC meetings although many times were not needed.

Briefly describe any major differences between the intended implementation and/or the budgeted expenditures to implement the strategies/activities to meet the articulated goal.

There were two major discrepancies in the budgeted actions. One being the extra duty for custodial on the weekend. The intent of that was for our yearly Family Fun Run, unfortunately that event was not held due to major construction on campus. Movie nights were also hindered as only one of the scheduled nights were attended due to the projector malfunctioning in the MPR. There was also a discrepancy for teacher stipends for parent education events. Realistically, only a handful of teachers utilized the extra duty for each of the events that have taken place this school year, or just volunteered to help without getting compensated.

Describe any changes that will be made to this goal, the annual outcomes, metrics, or strategies/activities to achieve this goal as a result of this analysis. Identify where those changes can be found in the SPSA.

No major changes will be made at this time. Monies allocated will better reflect the actual spending this school year. Every effort will be made to ensure academic parent nights will continue each trimester and a similar family activity will take scheduled to replace the Family Fun Run until construction is completed. Money allocated for staff stipends will expand to include both certificated and classified.

Annual Review and Update

SPSA Year Reviewed: 2023-24

Goal 3 – Safe and Healthy Learning Environment

Educate Landau students in character education, support mental health, and encourage students to be safe, responsible, and respectful.

Annual Measurable Outcomes

Metric/Indicator

Expected Outcomes

Actual Outcomes

Student Attendance Rates All Students (ALL)

Student Attendance Rates - April 2024 All Students (ALL) - 91% Student Attendance Rates - April 2024 All Students (ALL) - 91.7%

St. Group

All

Chronic Absenteeism Rates
All Students (ALL))
English Learner (EL)
Hispanic (Hisp)
African American (AA)
Socioeconomically Disadvantaged
(SED)
Students with Disabilities (SWD)

St. Group	Color	DFS/Percentag e	Change
All		30.3	Declined5
EL		30.6	Declined5
Hisp		31.3	Declined5
SED		30.2	Declined5
SWD		38.6	Declined5

St. Group	Color	DFS/Percentage	Change
All	Red	33.5% Chronically Absent	Increased 2.7
EL	Red	32.8% Chronically Absent	Increased 1.7
Hisp	Red	34.9% Chronically Absent	Increased Significantly 3.1
AA		42.3% Chronically Absent	Increased 9
SED	Red	33.5% Chronically Absent	Increased 2.7
SWD	Orange	36.9% Chronically Absent	Declined -2.1

DFS/Percentage

0% suspended at

least one day

Change

Maintained 0

Color

Blue

Suspension Rates: All Students (ALL) English Learner (EL) Hispanic (Hisp) African American (AA)

St. Group	Color	DFS/Percentag e	Change
All	Blue	0	Maintain 0
EL	Blue	0	Maintain 0

Metric/Indicator		Expected C	Outcomes			Actual C	Outcomes	
Socioeconomically Disadvantaged (SED)	Hisp	Blue	0	Maintain 0	EL	Blue	0% suspended at least one day	Maintained 0
Students with Disabilities (SWD)	SED	Blue	0	Maintain 0	Hisp	Blue	0% suspended at least one day	Maintained 0
	0.112	2.00		, maintain o	AA		0% suspended at least one day	Maintained 0
					SED	Blue	0% suspended at least one day	Maintained 0
					SWD	Blue	0% suspended at least one day	Maintained 0
Expulsion Rates All Students (ALL) English Learner (EL) Hispanic (Hisp) African American (AA)	Expulsion Rates All Students (ALL) - 0% English Learner (EL) - 0% Hispanic (Hisp) - 0% African American (AA) - NA			Expulsion Rate All Students (A English Learne Hispanic (Hisp African Americ	LL) - 0% er (EL) - 0%) - 0%			
Panorama Survey – School Connectedness All Students (ALL) English Learner (EL) Hispanic (Hisp) African American (AA)	Panorama Su +2%) All Students (A English Learn Hispanic (Hisp	er (EL) - 75%	Connectedne	ss (goal	Panorama Sur All Students (A English Learne Hispanic (Hisp	er (ÉL) - 76%	nnectedness	
Panorama Survey – School Safety All Students (ALL) English Learner (EL) Hispanic (Hisp) African American (AA)	Panorama Survey – School Safety (goal +2%) All Students (ALL) - 62% English Learner (EL) - 55% Hispanic (Hisp) -61%		Panorama Sur All Students (A English Learne Hispanic (Hisp	er (ÉL) - 57%	fety			
Williams Facilities Inspection Results	Williams Facil	ities Inspectior	n Results - 10	0%	Williams Facili	ties Inspection R	esults - 100%	

Strategies/Activities for Goal 3

Planned Actions/Services	Actual Actions/Services	Proposed Expenditures	Estimated Actual Expenditures
Provide opportunities for students to become leaders on campus (Lynx Leaders). Some activities could include but not limited to volunteering for community or	Stipend paid for the Lynx Leader facilitator. Students were selected based on teacher recommendation in grades 4-5. Approximately 25 students were chosen. They meet	Stipend for Lynx Leader facilitator 1000-1999: Certificated Personnel Salaries LCFF 1500	Stipend for Lynx Leader facilitator 1000-1999: Certificated Personnel Salaries LCFF 1500
school events, participating in and organizing school-wide spirit events, supporting the general school community.	weekly with the facilitator and explored various topics including, but not limited to school-wide support during events and community service.	Benefits for Lynx Leader stipend 3000-3999: Employee Benefits LCFF 391	Benefits for Lynx Leader stipend 3000-3999: Employee Benefits LCFF 376
School Attendance Review Team (SART) will meet at least monthly with parents of students with at-risk attendance and create a watch list and communicate with teachers,	SART meetings were held on a monthly basis. Monthly actives were provided for students that had perfect attendance or only one attendance issue. Some of these	Incentives for students with increased attendance 4000-4999: Books And Supplies LCFF 350	Incentives for students with increased attendance 4000-4999: Books And Supplies LCFF 350
with a focus on SWD and White subgroups as per ATSI. As a result of the identification of these students, teachers will support the SART process by following up with no more than three students via	events include a hot dog party, a pizza party, additional recesses, splash tower the principals day, a popsicle party and a soccer ball giveaway.		
phone calls, messaging, etc. (the number will be individualized based on need). Students with increased attendance will be recognized.	Four perfect attendance event were held on days throughout the year where every student that attended on a given day would receive a snack from nutrition services and entered into drawing for fun prizes. The winter would be announced on our weekly video call with all classes.		
Provide adequate supervision for students during the morning and lunch to ensure safety and welfare	Funds additional 8 hours of supervision per day in addition to the allotted district allocation.	Supervision aides salary	Supervision aides salary

Planned Actions/Services	Actual Actions/Services	Proposed Expenditures	Estimated Actual Expenditures
and provide appropriate materials as needed.	There is also opportunity for all supervision aides to receive extra duty for supervision throughout the day to support student behavior and additional supervision at the morning recess. Updated communication radios were purchased.	2000-2999: Classified Personnel Salaries LCFF 27007	2000-2999: Classified Personnel Salaries LCFF 27007
		Supervision Benefits 3000-3999: Employee Benefits LCFF 4222	Supervision Benefits 3000-3999: Employee Benefits LCFF 3230
		Supervision Extra Duty 2000-2999: Classified Personnel Salaries LCFF 7000	Supervision Extra Duty 2000-2999: Classified Personnel Salaries LCFF 1000
		Supervision Extra Duty Benefits 3000-3999: Employee Benefits LCFF 1011	Supervision Extra Duty Benefits 3000-3999: Employee Benefits LCFF 120
		Materials needed for campus safety such as vests, radios, cones, etc. 4000-4999: Books And Supplies LCFF 1000	Materials needed for campus safety such as vests, radios, cones, etc. 4000-4999: Books And Supplies LCFF 1620
Provide additional academic and social-emotional support through a 7 hour Paraprofessional - Behavior. This person will continue the work with our social emotional curriculum by providing	r Paraprofessional - vior. This person will use the work with our social onal curriculum by providing dual and group support, and in class behavior support so ints do not miss instruction, vork with students to prevent viors so again, instruction is	Salary - Paraprofessional - Behavior @ 7 hours 2000-2999: Classified Personnel Salaries Title I 34818	Salary - Paraprofessional - Behavior @ 7 hours 2000-2999: Classified Personnel Salaries Title I 34820
give in class behavior support, and students do not miss instruction, and work with students to prevent behaviors so again, instruction is not missed.		Benefits - Paraprofessional - Behavior 3000-3999: Employee Benefits Title I 30713	Benefits - Paraprofessional - Behavior 3000-3999: Employee Benefits Title I 32303

Planned Actions/Services

Provide positive behavior incentives for students. Incentives are given for for positive behavior, attendance, and academic and personal achievement (to list a few).

Actual Actions/Services

Positive behavior incentives have been purchased to support the SEL program - Pyramid of Success as well as academic achievements and attendance. Additional reward incentives were purchased for weekly reading.

Proposed Expenditures

Materials and Supplies 4000-4999: Books And Supplies LCFF 10000

Reading incentives for students 4000-4999: Books And Supplies LCFF

4000-4 LCFF 2200

Estimated Actual Expenditures

Materials and Supplies 4000-4999: Books And Supplies LCFF 5090

Reading incentives for students 4000-4999: Books And Supplies

Analysis

Describe the overall implementation of the strategies/activities and the overall effectiveness of the strategies/activities to achieve the articulated goal.

The Lynx Leaders met weekly with the facilitator on campus. They addressed topics such as the Pyramid of Success (SEL), community engagement topics, provided Earth Day presentations to classes, and supporting school events. Additional supervision aide hours were provided as intended. Vacancies were more prevalent this school year and there was some turnover which is a consistent problem each year. A 7-hour Behavior Paraprofessional worked with all students in grades TK-5. Support was given on the playground during recess and in classrooms - the main goal is to give students the behavior support they need so instructional time is not missed. Although support was given to all students, there were 20 students that needed daily support which included recess check-in and out, during lunch, and classroom visits. The number of student referrals was minimal and zero suspensions were recorded as of April 2024. Incentives were purchased for students for academics and behavior. Students earned positive behavior points from classroom teachers, prep teachers, and other staff to redeem in a school store. Additionally, approximately 20 new books and other incentives were distributed to students weekly as incentives for nightly reading. Positive attendance has been advertised and supported this year using additional student incentives and communication home via Parent Square. Our daily attendance has hovered around 91% this year. As a strategy, Landau instituted two 100% attendance days where we encouraged all students to attend - we did show an uptick of attendance on those days of 94% and 96%.

2000

Briefly describe any major differences between the intended implementation and/or the budgeted expenditures to implement the strategies/activities to meet the articulated goal.

The one major discrepancy was the extra duty for supervision aides. In year's past, additional support was needed on campus during the school day for supervision. It was budgeted for this year, but was not needed to the degree needed in the past.

Describe any changes that will be made to this goal, the annual outcomes, metrics, or strategies/activities to achieve this goal as a result of this analysis. Identify where those changes can be found in the SPSA.

No changes will be made to this goal outside of making adjustments to the allocations based on the actual expenditures.

Goals, Strategies, & Proposed Expenditures

Goal 1

Increase Academic Achievement

Goal Statement

All students at Landau Elementary School will increase grade level proficiency in standards in the core academic subjects: English language arts, math, social studies and science. Student groups (including but not limited to EL, GATE, SWD, and SED) will be given the scaffolds and enrichment opportunities to make academic growth. EL students will also increase in their English proficiency.

LCAP Goal

All Palm Springs Unified School District students will demonstrate mastery of grade level content and will graduate high school prepared with the academic and technical skills necessary for college and career success.

Identified Need

- 1. In 2023-2024, STAR assessments indicate a need to continue to focus on literacy with only 44.8% of students in grades TK-2 being proficient on the district Early Literacy assessment. It also shows that in grades 3-5, 43% of our students are reading proficiently on the District STAR test in ELA and only 54.1% of all students are currently proficient in the district STAR math test. Currently STAR estimates that only 33.1% of students in grades 3-5 will score proficient on the ELA SBAC and 25% in the math SBAC. On state testing in 2023 Landau remained 43.1 points below standard in ELA and in Math we remained 51.9 points below standard indicating a need to continue to improve first instruction and support student need through targeted interventions.
- 2. SBAC results in ELA for 23-24 indicated that all major subgroups including English Learners (63.4 points below), Hispanic (49.6 points below), SED (43 point below), and SWD (107.8 points below) are below proficiency, indicating a need for targeted support in ELA. SBAC results in math for 22-23 indicated that all major subgroups including English Learners (60.9 points below), Hispanic (58.6 points below), SED (51.7 point below), and SWD (114.6 points below) are below proficiency, indicating a need for targeted support in math.
- 3. We need to continue to target/focus on science instruction as a school because only 30.47% of our 5th grade students are meeting or exceeding the standard for Science (CAST). Further focus on implementation of the Amplify Science curriculum in all grades will support us making progress in this area.
- 4. Our current RFEP rate stands at 7.9%, which is below the rates for PSUSD (9.09%). Our reclassification rate is lower representing a need to improve supports and instruction for EL students to increase reclassification rate. In 2023, our ELPI indicator reflects that only 38.8% of our EL's are making progress towards proficiency. In ELA, ELs are performing 19.3 points lower than our All Student group in ELA and 9 points lower in math. In the most recent STAR assessment, 19.2% of our EL subgroup are projected to be proficient on the SBAC as compared to 33.1% for the all student group in ELA and 17.4% of our EL subgroup met standard as compared to 25% for the all student group in math.
- 5. Our Students with Disabilities subgroup is currently performing well below non-SWD students. In ELA, SWD are performing 64.7 points lower than our All Student group in ELA and 62.7 points lower in math. In the most recent STAR assessment, 15.8% of our SWD subgroup are projected to be proficient on the SBAC as compared to 33.1% for the all student group in ELA and 15.8% of our SWD subgroup met standard as compared to 25% for the all student group in math.

6. According to the 22-23 SBAC, 22.01% of our 3rd graders met or exceeded on the ELA test. We need to support the 50.46% of the students who are at a level 1 with more intervention encompassing early reading skills may need to be introduced as well as focus on comprehension.

2024-2025 Reflections as per October 10, 2024 SSC meeting:

Based on the 24-25 SBAC data, SWD continue to perform well below peers. Additional allocated funds will go to support SWD teachers to ensure they have the instructional materials to scaffold instruction to better service those students. As discussed in the meeting, there is also a need for teachers to better support literacy instruction due to the high number of students not proficient on the SBAC; allocations for teacher PD through conferences and teacher planning with instructional coaches will be made. In addition, to better track EL students, a new action will be created to better monitor achievement data. Because of the AMS grant given by the state to support the arts, reallocation of art consultant funds will be distributed to support literacy, SPED, and PBIS.

Measuring and Reporting Results

Metric/Indicator Baseline

California School Dashboard -Academic Indicator for English Language Arts All Students (ALL) English Learners (EL) Hispanic (Hisp) African American (AA) Socioeconomically Disadvantaged (SED) Students with Disabilities (SWD)

St. Group	Color	DFS/Percentage	Change
All	Orange	43.1 points below standard	Decreased Significantly -16.8 points
EL	Orange	62.4 points below standard	Decreased Significantly -20.7 points
Hisp	Orange	49.6 points below standard	Decreased Significantly -19.2 points
AA			Less than 11 Students
SED	Orange	43 points below standard	Decreased Significantly -16.4 points
SWD	Red	107.8 points below standard	Decreased Significantly -21 points

Lxpecteu	Cutcome	

ificantly 3 points reased ificantly 7 points reased ificantly 2 points s than tudents reased ificantly 4 points reased ificantly 4 points reased ificantly 4 points	J	
reased ificantly 7 points reased ificantly 8 points s than tudents reased ificantly 4 points reased ificantly 4 points reased ificantly 4 points	reased ificantly	Α
reased ifficantly 7 points reased ifficantly 2 points s than tudents reased ifficantly 4 points reased ifficantly 4 points reased ifficantly	3 points	F
reased ifficantly 2 points s than tudents reased ifficantly 4 points reased ifficantly 4 points reased ifficantly 4 points	reased	_
s than tudents reased ifficantly 4 points reased ifficantly 4 points reased ifficantly	points	Н
s than tudents reased ificantly 4 points reased ificantly	reased ificantly	s
reased ificantly points reased ificantly	2 points	
ificantly 1 points reased ificantly	s than tudents	S
ificantly	reased ificantly 1 points	
	reased ificantly points	

California School Dashboard -
Academic Indicator for
Mathematics All Students (ALL)
English Learners (EL)
Hispanic (Hisp)
African American (AA)
Socioeconomically Disadvantaged
(SED)
Students with Disabilities (SWD)

St. Group	Color	DFS/Percentage	Change
All	Orange	51.9 points below standard	Decreased - 5.4 points
EL	Orange	60.9 points below standard	Maintained +0.8 points
Hisp	Orange	58.6 points below standard	Decreased - 5.7 points

St. Group	Color	DFS/Percentage	Change
All	Orange	40.1 points below standard	+3 points
EL	Orange	59.4 points below standard	+3 points
Hisp	Orange	46.6 points below standard	+3 points
SED	Orange	20.6 points below standard	+3 points
SWD	Red	104.8 points below standard	+3 points

Expected Outcome

St. Group	Color	DFS/Percentage	Change
All	Orange	48.9 points below standard	+3 points
EL	Orange	57.9 points below standard	+3 points
Hisp	Orange	55.6 points below standard	+3 points
SED	Orange	49.7 points below standard	+3 points

Metric/Indicator	Baseline		Expected Outcome					
	AA			Less than 11 Students	SWD	Red	111.6 points below standard	+3 points
	SED	Orange	51.7 points below standard	Decreased - 4.8 points				
	SWD	Red	114.6 points below standard	Decreased Significantly -16.7 points				
California Science Test - Percent of Students Who Meet or Exceed Standard Grade 5	California Science Test - Percent of Students Who Meet or Exceed Standard Grade 5 - 29.45%			California Science Exceed Standard Grade 5 - 30%		t of Students Who	Meet or	
California School Dashboard – English Learner Progress Indicator		Color	DFS/Percentage	Change		Color	DFS/Percentage	Change
(ELPI)	English Learner Progress Indicator	Red	38.8%	Decreased - 10.2%	English Learner Progress Indicator	Red	35.8 points below standard	+3 points
English Learner Redesignated Fluent English Proficient (RFEP) Reclassification Rate	English Learner Redesignated Fluent English Proficient (RFEP) Reclassification Rate - 4.9%			English Learner Reclassification I		luent English Profi 4%	cient (RFEP)	
3rd Grade Smarter Balanced Assessment Consortium English Language Arts (SBAC ELA) Results All Students (ALL)	3rd Grade Smarter Balanced Assessment Consortium English Language Arts (SBAC ELA) Results. (Percent of Students who Met or Exceeded Standard) ELA - 41.37%			Language Arts (S	SBAC ELA) Res	sessment Consorti sults. Exceeded Standa	_	
Williams Textbook/Materials Compliance	Williams Textbook/Materials Compliance - 100%		Williams Textboo	k/Materials Cor	mpliance - 100%			

Planned Strategies/Activities

Strategy/Activity 1

Landau Elementary will prioritize literacy through best-first instruction and implementing research-based strategies for all academic tiers (I - III) within the MTSS pyramid. Metrics from ESGI, STAR, and SBAC assessments will be utilized to monitor progress.

Students to be Served by this Strategy/Activity

X All

Timeline

7/1/2024-6/30/2025

Person(s) Responsible

Administration

Proposed Expenditures for this Strategy/Activity

Amount 9000

Source

Budget Reference 5000-5999: Services And Other Operating Expenditures

Description Site licenses for online programs such as Lumos, Classroom Screen, and Breakout EDU

Amount 3400

Source Title I

Budget Reference 2000-2999: Classified Personnel Salaries

Description Grade level PLC planning outside the school day

Amount 2000

Source LCFF

Budget Reference 1000-1999: Certificated Personnel Salaries

Description Teacher PLC - Multi-Tiered System of Support (MTSS) PLC Leads - 4 @ \$500 each.

Amount ₁₃₅₄

Source

Budget Reference 3000-3999: Employee Benefits

DescriptionBenefits for MTSS Leads and grade level PLC planning

Amount 11567

Source LCFF

Budget Reference 4000-4999: Books And Supplies

DescriptionLiteracy/English development materials and supplies to support researched instructional practices and student incentives

that support literacy

Amount 7806

Source Title I

Budget Reference 4000-4999: Books And Supplies

DescriptionLiteracy materials and supplies to support researched instructional practices

Amount 1700

Source LCFF

Budget Reference 5800: Professional/Consulting Services And Operating Expenditures

Description Conferences

Amount 300

Source LCFF

Budget Reference 5000-5999: Services And Other Operating Expenditures

Description Travel expenses for conferences

Strategy/Activity 2

Landau Elementary will prioritize numeracy and math development through best-first instruction and implementing research-based strategies for all academic tiers (I - III) within the MTSS pyramid. Metrics from ESGI, STAR, and SBAC assessments will be utilized to monitor progress.

Students to be Served by this Strategy/Activity

V	Λ ΙΙ
Χ	All

Timeline

7/1/2024-6/30/2025

Person(s) Responsible

Administration, teachers

Proposed Expenditures for this Strategy/Activity

Amount 3000

Source LCFF

Budget Reference 4000-4999: Books And Supplies

DescriptionNumeracy and math development materials and supplies to support researched instructional practices

Amount 8000

Source LCFF

Budget Reference 1000-1999: Certificated Personnel Salaries

DescriptionSub costs for grade level PLC time to discuss and support best practices

Strategy/Activity 3

Landau Elementary will prioritize serving English Language Learners through best-first instruction and implementing research-based strategies for all academic tiers (I - III) within the MTSS pyramid. Metrics from English Learners on SBAC and ELPAC assessments will be utilized to monitor progress.

Students to be Served by this Strategy/Activity

X English Learner

Timeline

7/1/2024-6/30/2025

Person(s) Responsible

Administration, teachers

Proposed Expenditures for this Strategy/Activity

Amount 13000

Source Title I

Budget Reference 2000-2999: Classified Personnel Salaries

DescriptionBilingual Aide salary (One 5.75 hr. position at 55%)

Amount 3189

Source Title I

Budget Reference 3000-3999: Employee Benefits

DescriptionBilingual Aide benefits (One 5.75 hr. position at 55%)

Amount 53344

Source LCFF

Budget Reference 2000-2999: Classified Personnel Salaries

DescriptionBilingual Aide Salary (One 5.75 hr, position at 45%; Two 3.75 hr. positions at 100%)

Amount 21294

Source LCFF

Budget Reference 3000-3999: Employee Benefits

DescriptionBenefits for Bilingual Aides (One 5.75 hr, position at 45%; Two 3.75 hr. positions at 100%)

Strategy/Activity 4

Landau Elementary will support and develop our Students With Disabilities population through targeted interventions and implementing research-based strategies to support academic growth. Metrics from ESGI, STAR, and SBAC assessments will be utilized to monitor progress.

Students to be Served by this Strategy/Activity

X Students with Disabilities

Timeline

7/1/2024-6/30/2025

Person(s) Responsible

Administration, teachers

Proposed Expenditures for this Strategy/Activity

Amount 1500

Source LCFF

Budget Reference 1000-1999: Certificated Personnel Salaries

DescriptionSub costs for SWD teachers for collaboration time to discuss and support best practices

Amount 3000

Source LCFF

Budget Reference 4000-4999: Books And Supplies

DescriptionIntervention materials and supplies to support researched instructional practices for SWD

Strategy/Activity 5

Landau Elementary will provide enrichment experiences for all students. Activities include providing art to all students by contracting a local artist and curricular-based field trips for TK-5. This strategy also includes providing supervision for trips outside the school day that align to the curriculum. Metrics from school-specific student and staff surveys, in addition to Panorama data will be utilized to monitor progress.

Students to be Served by this Strategy/Activity

X All

Timeline

7/1/2024-6/30/2025

Person(s) Responsible

Administration

Proposed Expenditures for this Strategy/Activity

Amount 6400

Source LCFF

Budget Reference 5800: Professional/Consulting Services And Operating Expenditures

Description Consultant fees for art class

Amount 4000

Source LCFF

Budget Reference 5000-5999: Services And Other Operating Expenditures

Description Fees and transportation costs for TK-5 field trips that support and align to CCSS

Amount 1000

Source

Budget Reference 1000-1999: Certificated Personnel Salaries

Description Enrichment opportunity - supervision outside of school day - certificated

Amount 1251

Source LCFF

Budget Reference 3000-3999: Employee Benefits

Description Certificated benefits for enrichment outside the school day

Amount 1000

Source

Budget Reference 2000-2999: Classified Personnel Salaries

Description Enrichment opportunity - supervision outside of school day - classified

Amount 399

Source LCFF

Budget Reference 3000-3999: Employee Benefits

Description Classified benefits for enrichment outside the school day

Amount 25132

Source Title I

Budget Reference 2000-2999: Classified Personnel Salaries

Description 5.75 hour Technology Support Para to develop and lead CCSS based STEM activities

Amount 30674

Source Title I

Budget Reference 3000-3999: Employee Benefits

DescriptionBenefits for 5.75 hour Technology Support Para

Amount 1000

Source LCFF

Budget Reference 4000-4999: Books And Supplies

DescriptionSupplies to support STEM activities provided by Technology Support Para

Goals, Strategies, & Proposed Expenditures

Goal 2

Increase Parent and Community Partnerships

Goal Statement

Landau's objective is for parents, staff, and community members to participate in the school learning community. We will foster parent engagement in our school community which will lead to better parent involvement in school activities such as ELAC, School Site Council, and P.T.G. We will also continue to involve parents, staff and community in our family nights such as Back to School Night, Parent Education Nights, Cultural Event Nights, Movie Nights, and Oktoberfest. As part of this goal, we will also make efforts to educate students and parents of the effects of absenteeism on education.

LCAP Goal

Palm Springs Unified School District will collaborate with families and our local communities to develop and maintain positive parent, student, and community involvement and engagement to promote and support student success.

Identified Need

- 1. Approximately 151 parents completed the LCAP survey this school year. We need to improve efforts to get at least 200 surveys completed in 2023.
- 2. One question on the Panorama Survey asked parents if they feel their child is safe on school grounds. Parents answered 92% favorable with a decrease of 1% in this last year. Another question asks if parents feel welcome to participate at our school that is sitting at 89% which is not changed from last year. Also, 88% of parents also state that school discipline is fair, which is down 3% from last year. It is important to schedule more parent activities to show parents that they are welcome on campus and an important part of their child's education. That action would also educate parents to understand our restorative practices and supports for students which would show them that their child is safe on campus.
- 3. Additional academic-specific nights need to be offered to parents; at least in-person academic event per trimester. Include one of those nights to have parents understand our restorative practices and legal obligations to students.

2024-2025 Reflections as per October 10, 2024 SSC meeting:

The SSC would like to improve parent engagement on campus by providing an additional academic night on campus that support the arts. Additional funds will be placed in supplies for this additional parent night.

Measuring and Reporting Results

Metric/Indicator Baseline Expected Outcome

Metric/indicator	Baseline	Expected Outcome
Parent Participation in Stakeholder Input Processes	Parent Participation in Stakeholder Input Processes - 151 completed surveys	Parent Participation in Stakeholder Input Processes - 200 completed surveys
Family School Connectedness via Panorama Family Climate Survey All Students (ALL) Hispanic (Hisp) African American (AA)	Family School Connectedness via Panorama Family Climate Survey Baseline Results: All Students (ALL) - 92% Hispanic (Hisp) - 92%	Family School Connectedness via Panorama Family Climate Survey All Students (ALL) - 95% Hispanic (Hisp) - 95%
Climate of Support for Academic Learning via Panorama Family Climate Survey All Students (ALL) Hispanic (Hisp) African American (AA)	Climate of Support for Academic Learning via Panorama Family Climate Survey All Students (ALL) - 93% Hispanic (Hisp) - 93%	Climate of Support for Academic Learning via Panorama Family Climate Survey All Students (ALL) - 96% Hispanic (Hisp) - 96%
Number of Attendees Attending 1 or more school/parent center sponsored events at site	Number of Attendees Attending 1 or more school/parent center sponsored events at site - 2250	Number of Parent Attendees attending 1 or more site/parent center sponsored events - 2500

Racalina

Planned Strategies/Activities

Metric/Indicator

Strategy/Activity 1

Establish a Parent Education Committee to create opportunities for parents to feel connected to the school and help organize parent education events. Offer translation for all parent activities which includes, but is not limited to parent conferences, parent education nights, SSC, ELAC, and all after school events. Offer daycare opportunities for parents during parent education events. Metrics from staff surveys and Panorama data will be utilized to monitor progress as well as frequency of services utilized (such as translation or daycare).

Students to be Served by this Strategy/Activity

X All

Timeline

7/1/2024-6/30/2025

Expected Outcome

Person(s) Responsible

Administration, teachers

Proposed Expenditures for this Strategy/Activity

Amount 1250

Source Title I Part A: Parent Involvement

Budget Reference 2000-2999: Classified Personnel Salaries

DescriptionClassified Extra Duty including translating and daycare

Amount 499

Source Title I Part A: Parent Involvement

Budget Reference 3000-3999: Employee Benefits

DescriptionBenefits for Classified Extra Duty which includes translating and daycare

Amount 939

Source Title I Part A: Parent Involvement

Budget Reference 4000-4999: Books And Supplies

Description Materials and Supplies for parent meetings and events

Amount 1500

Source LCFF

Budget Reference 1000-1999: Certificated Personnel Salaries

Description Stipends for Parent Education Committee (1 teachers at \$1500)

Amount 781

Source

Budget Reference 3000-3999: Employee Benefits

DescriptionBenefits Stipends

Amount 2000

Source LCFF

Budget Reference 1000-1999: Certificated Personnel Salaries

DescriptionTeacher Stipends for participation in parent education events after hours

Amount 501

Source LCFF

Budget Reference 1000-1999: Certificated Personnel Salaries

DescriptionTeacher Stipends for participation in parent education events after hours

Amount 500

Source LCFF

Budget Reference 2000-2999: Classified Personnel Salaries

DescriptionClassified extra duty for participation in parent education events after hours

Amount 200

Source LCFF

Budget Reference 3000-3999: Employee Benefits

DescriptionBenefits - Classified extra duty for participation in parent education events after hours

Goals, Strategies, & Proposed Expenditures

Goal 3

Maintain Healthy and Safe Learning Environment

Goal Statement

Educate Landau students in character education, support mental health, and encourage students to be safe, responsible, and respectful.

LCAP Goal

Palm Springs Unified School District will provide healthy and physically and emotionally safe learning environments that foster and support all students.

Identified Need

- 1. There is a continued need for behavioral support and interventions for students even though the suspension rates are at 0% for the 23-24 school year; there have been at least 14 office referrals with at least 15-20 students needing daily supports from staff. This indicate that classroom teachers need additional support with some student behaviors.
- 2. The school's student Panorama survey indicates and increase in students' SEL this school year. Even those some progress was made, students are sitting below 75% in all areas. Notably student self-management at 62%, self-efficacy at 52%, grit at 58%, social awareness at 61%, and growth mindset at 64%). This indicates that supports are still needed and increased SEL activities at the school.
- 3. Landau's attendance currently at 91.8% as of April 2024. It is below the 93.6% goal that the district has set for attendance. This includes our all students chronic absenteeism rate at 35.1%; sub groups are as follows: SWD 35.5%, EL 31.3%, and Hispanic 35.8%.
- 4. Landau needs to maintain the 0% suspension and expulsion rate of the previous years. Continue utilizing alternate means of correction to keep students in school.
- 5. The overall student sense of belonging/school connectedness according to Panorama has increased 1% to 74%. Even though there was a slight increase, Landau need to improve on student SEL so students feel they are treated fairly and have someone they feel they can trust at school.
- 6. Panorama also indicates a decline in student safety. In 2021-22 students were at 60% and the 2023 data shows Landau is at 57%. We need to work with the students on being kind, managing behaviors, and using positive words towards others while on campus.

2024-2025 Reflections as per October 10, 2024 SSC meeting:

To support the school's attendance plan, additional allocation will be put in attendance incentives. SSC also addressed a need to support the school's PBIS systems and allocate funds to those efforts.

Measuring and Reporting Results

Metric/Indicator Baseline

Expected Outcome

Student Attendance Rates All Students (ALL)

Student Attendance Rates - June 2023 All Students (ALL) - 91.6% Student Attendance Rates - April 2024 All Students (ALL) - 92.6%

Chronic Absenteeism Rates
All Students (ALL))
English Learner (EL)
Hispanic (Hisp)
African American (AA)
Socioeconomically Disadvantaged
(SED)
Students with Disabilities (SWD)

	St. Group	Color	DFS/Percentage	Change
	All	Red	33.5% Chronically Absent	Increased 2.7
	EL	Red	32.8% Chronically Absent	Increased 1.7
	Hisp	Red	34.9% Chronically Absent	Increased Significantly 3.1
	AA		42.3% Chronically Absent	Increased 9
	SED	Red	33.5% Chronically Absent	Increased 2.7
	SWD	Orange	36.9% Chronically Absent	Declined - 2.1
r				

St. Group	Color	DFS/Percentage	Change
All		33.0	Declined -0.5
EL		32.3	Declined -0.5
Hisp		34.4	Declined -0.5
AA		41.8	Declined -0.5
SED		33.0	Declined -0.5
SWD		36.4	Declined -0.5

St. Group	Color	DFS/Percentage	Change
All	Blue	0% suspended at least one day	Maintained 0
EL	Blue	0% suspended at least one day	Maintained 0
Hisp	Blue	0% suspended at least one day	Maintained 0
AA		0% suspended at least one day	Maintained 0
SED	Blue	0% suspended at least one day	Maintained 0
SWD	Blue	0% suspended at least one day	Maintained 0

St. Group	Color	DFS/Percentage	Change
All	Blue	0% suspended at least one day	Maintained
EL	Blue	0% suspended at least one day	Maintained
Hisp	Blue	0% suspended at least one day	Maintained
SED	Blue	0% suspended at least one day	Maintained
SWD	Blue 0% suspended least one day		Maintained

Metric/Indicator	Baseline	Expected Outcome		
Suspension Rates: All Students (ALL) English Learner (EL) Hispanic (Hisp) African American (AA) Socioeconomically Disadvantaged (SED) Students with Disabilities (SWD)	Panorama Survey - School Safety Baseline Data: All students: 60% EL: 63% AA: 63% Hisp: 59%	Panorama Survey - School Safety All students: 74% EL: 74% AA: NA Hisp: 73%		
Expulsion Rates All Students (ALL) English Learner (EL) Hispanic (Hisp) African American (AA)	Expulsion Rates All Students (ALL) - 0% English Learner (EL) - 0% Hispanic (Hisp) - 0% African American (AA) - NA Socioeconomically Disadvantaged (SED) - 0% Students with Disabilities (SWD) - 0%	Expulsion Rates All Students (ALL) - 0% English Learner (EL) - 0% Hispanic (Hisp) - 0% African American (AA) - NA		
Panorama Survey – School Connectedness All Students (ALL) English Learner (EL) Hispanic (Hisp) African American (AA)	Panorama Survey - School Connectedness Baseline Data: All students: 73% EL: 73% Hisp: 73%	Panorama Survey - School Connectedness (goal +2%) All Students (ALL) - 74% English Learner (EL) - 77% Hispanic (Hisp) - 74%		
Panorama Survey – School Safety All Students (ALL) English Learner (EL) Hispanic (Hisp) African American (AA)	Panorama Survey - School Safety Baseline Data: All students: 60% EL: 53% Hisp: 59%	Panorama Survey – School Safety (goal +2%) All Students (ALL) - 57% English Learner (EL) - 54% Hispanic (Hisp) -58%		
Williams Facilities Inspection Results	Williams Facilities Inspection Results - 100%	Williams Facilities Inspection Results - 100%		

Planned Strategies/Activities

Strategy/Activity 1

Landau Elementary will provide opportunities for students in grades 4 and 5 to become leaders on campus (Lynx Leaders). Some activities could include but not limited to volunteering for community or school events, participating in and organizing school-wide spirit events, supporting the general school community. Metrics from student/staff surveys and Panorama data will be utilized to monitor progress.

Students to be Served by this Strategy/Activity

X All

Timeline

7/1/24-6/30/25

Person(s) Responsible

Administration, Teacher facilitator

Proposed Expenditures for this Strategy/Activity

Amount 1500

Source LCFF

Budget Reference 1000-1999: Certificated Personnel Salaries

Description Stipend for Lynx Leader facilitator

Amount 391

Source LCFF

Budget Reference 3000-3999: Employee Benefits

DescriptionBenefits for Lynx Leader stipend

Strategy/Activity 2

Landau's School Attendance Review Team (SART) will meet at least monthly with parents of students with at-risk attendance and will create a watch list to communicate with teachers to support student attendance. Students with increased attendance will be recognized at awards assemblies and those with superior attendance will recognized monthly. Landau will monitor and support student attendance by reviewing metrics from our student information system, Synergy. Monthly data generated by the District that includes chronic absentee information will also be used.

X All

Timeline

7/1/24-6/30/25

Person(s) Responsible

Administration; Attendance Clerk; Classroom Teachers

Proposed Expenditures for this Strategy/Activity

Amount 1000

Source LCFF

Budget Reference 4000-4999: Books And Supplies

Description Attendance Incentives

Strategy/Activity 3

Landau Elementary will support PBIS systems, social-emotional learning (SEL), and foster common language amongst students and staff. Landau will provide adequate supervision and offer both group and individual support in and out of the classroom, reinforcing positive behaviors among students. Metrics from suspension, behavior referrals, and Panorama Survey data will be used to evaluate effectiveness.

Students to be Served by this Strategy/Activity

X All

Timeline

7/1/2024-6/30/2025

Person(s) Responsible

Administration

Proposed Expenditures for this Strategy/Activity

Amount 35185

Source LCFF

Budget Reference 2000-2999: Classified Personnel Salaries

Description Supervision aides salary (two 3.75 hour and one .5 hour); 20% of Behavior Paraprofessional salary (7-hours)

Amount 11312

Source LCFF

Budget Reference 3000-3999: Employee Benefits

Description Supervision and Behavior Para Benefits

Amount 500

Source LCFF

Budget Reference 2000-2999: Classified Personnel Salaries

DescriptionSupervision Extra Duty for additional meetings and trainings outside the work day

Amount 27856

Source Title I

Budget Reference 2000-2999: Classified Personnel Salaries

Description 80% of Behavior Paraprofessional salary (7-hours)

Amount 25842

Source Title I

Budget Reference 3000-3999: Employee Benefits

DescriptionBenefits of 80% of Behavior Paraprofessional salary (7-hours)

Amount 12000

Source LCFF

Budget Reference 4000-4999: Books And Supplies

Description Incentives to reinforce positive behavior (PBIS)

Amount 500

Source LCFF

Budget Reference 4000-4999: Books And Supplies

Description Materials needed to support PBIS and SEL systems

Centralized Services for Planned Improvements in Student Performance

The following actions and related expenditures support this site program's goals and will be performed as a centralized services. Note: the total amount of each categorical program must be aligned with the Consolidated Application.

School Goal #1: Increase Academic Achievement				
Actions to be Taken to Reach This Goal Consider all appropriate dimensions (e.g., Teaching & Learning, Staffing, & Professional development	Start Date Completion Date	Proposed Expenditure	Estimated Cost	Funding Source (itemize for each source)
Math Collaboration and Professional Development	July 1, 2024 - June 30, 2025	Collaboration time for continued professional development and collaborative planning to support the implementation of math routines and strategies for the development of conceptual understanding	6,667	Title I
Primary Reading Intervention Program	July 1, 2024 - June 30, 2025	Provide a dedicated Reading Intervention Teacher, an instructional aide, and intervention instructional materials to support student skill development in reading across grades TK-2 funded via the Learning Recovery Emergency Block Grant	205,062	None Specified
Technology Teacher on Assignment (TOSA)	July 1, 2024 - June 30, 2025	Support students and staff with the integration of technology into instruction	6,083	Title II

School Goal #2: Increase Parent and Community Partnerships				
Actions to be Taken to Reach This Goal Consider all appropriate dimensions (e.g., Teaching & Learning, Staffing, & Professional development	Start Date Completion Date	Proposed Expenditure	Estimated Cost	Funding Source (itemize for each source)
Family engagement events and classes	July 1, 2024 - June 30, 2025	Parenting Classes on effective strategies and structures. Parent/community engagement events	1,851	LCFF

School Goal #3: Maintain Healthy and Safe Learning Environment				
Actions to be Taken to Reach This Goal Consider all appropriate dimensions (e.g., Teaching & Learning, Staffing, & Professional development	Start Date Completion Date	Proposed Expenditure	Estimated Cost	Funding Source (itemize for each source)
Conscious Education Professional Development	July 1, 2024 - June 30, 2025	Training, substitutes and accompanying books and materials	3,703	Title I
Youth Mental Health First Aid Training	July 1, 2024 - June 30, 2025	Training and accompanying books and materials	2,962	Title IV

Note: Centralized services may include the following direct services:

- Evidence-based instructional strategies, curriculum development, school climate, and data disaggregation for instructional staff
- District-wide staff providing specific services to schools, e.g., English Language Development Coordinator, Teachers on Special Assignment, Instructional Coaches
- After-school and Summer School programs funded by categorical programs
- Data analysis services, software, and training for assessment of student progress

Centralized Services do not include administrative costs.

Budget Summary and Consolidation

Complete the table below. Schools may include additional information. Adjust the table as needed. The Budget Summary is required for schools funded through the ConApp, and/or that receive funds from the LEA for Comprehensive Support and Improvement (CSI).

Budget Summary

Description	Amount
Total Funds Provided to the School Through the Consolidated Application	\$139,586
Total Federal Funds Provided to the School from the LEA for CSI	\$
Total Funds Budgeted for Strategies to Meet the Goals in the SPSA	\$338,566.00

Allocations by Funding Source

Funding Source	Amount	Balance	
Title I	136,899	0.00	
Title I Part A: Parent Involvement	2,688	0.00	
LCFF	198,979	0.00	

Other Federal, State, and Local Funds

List the additional Federal programs that the school is including in the schoolwide program. Adjust the table as needed. If the school is not operating a Title I schoolwide program this section is not applicable and may be deleted.

Federal Programs	Allocation (\$)	
Title I	\$136,899.00	
Title I Part A: Parent Involvement	\$2,688.00	

Subtotal of additional federal funds included for this school: \$139,587.00

List the State and local programs that the school is including in the schoolwide program. Duplicate the table as needed.

State or Local Programs	Allocation (\$)
LCFF	\$198,979.00

Subtotal of state or local funds included for this school: \$198,979.00

Total of federal, state, and/or local funds for this school: \$338,566.00

Expenditures by Funding Source

Funding Source

LCFF
Title I
Title I Part A: Parent Involvement

Amount

198,979.00
136,899.00
2,688.00

Expenditures by Budget Reference

Budget Reference

1000-1999: Certificated Personnel Salaries
2000-2999: Classified Personnel Salaries
3000-3999: Employee Benefits
4000-4999: Books And Supplies
5000-5999: Services And Other Operating Expenditures
5800: Professional/Consulting Services And Operating Expenditures

Amount

18,001.00
161,167.00
97,186.00
40,812.00
13,300.00
8,100.00

Expenditures by Budget Reference and Funding Source

Budget Reference	Funding Source	Amount		
1000-1999: Certificated Personnel Salaries	LCFF	18,001.00		
2000-2999: Classified Personnel Salaries	LCFF	90,529.00		
3000-3999: Employee Benefits	LCFF	36,982.00		
4000-4999: Books And Supplies	LCFF	32,067.00		
5000-5999: Services And Other Operating Expenditures	LCFF	13,300.00		
5800: Professional/Consulting Services And Operating Expenditures	LCFF	8,100.00		
2000-2999: Classified Personnel Salaries	Title I	69,388.00		
3000-3999: Employee Benefits	Title I	59,705.00		
4000-4999: Books And Supplies	Title I	7,806.00		
2000-2999: Classified Personnel Salaries	Title I Part A: Parent Involvement	1,250.00		
3000-3999: Employee Benefits	Title I Part A: Parent Involvement	499.00		
4000-4999: Books And Supplies	Title I Part A: Parent Involvement	939.00		

School Site Council Membership

California Education Code describes the required composition of the School Site Council (SSC). The SSC shall be composed of the principal and representatives of: teachers selected by teachers at the school; other school personnel selected by other school personnel at the school; parents of pupils attending the school selected by such parents; and, in secondary schools, pupils selected by pupils attending the school. The current make-up of the SSC is as follows:

- 1 School Principal
- 3 Classroom Teachers
- 1 Other School Staff
- 5 Parent or Community Members

Name of Members	Principal	Classroom Teacher	Other School Staff	Parent or Community Member	Secondary Students
Wendy Meka	X				
Sandy Mason		X			
Alicia Ford				X	
Alicia Gaspar				Х	
Isabel Montez		X			
Reanne Bowen-Velez				X	
Crystal Quintana				X	
Cindy Hosmer			X		
Rosario Davila				Χ	
Shelby Dean		X			
Numbers of members of each category:	1	3	1	5	

At elementary schools, the school site council must be constituted to ensure parity between (a) the principal, classroom teachers, and other school personnel, and (b) parents of students attending the school or other community members. Classroom teachers must comprise a majority of persons represented under section (a). At secondary schools there must be, in addition, equal numbers of parents or other community members selected by parents, and students. Members must be selected by their peer group.

Recommendations and Assurances

The School Site Council (SSC) recommends this school plan and proposed expenditures to the district governing board for approval and assures the board of the following:

The SSC is correctly constituted and was formed in accordance with district governing board policy and state law.

The SSC reviewed its responsibilities under state law and district governing board policies, including those board policies relating to material changes in the School Plan for Student Achievement (SPSA) requiring board approval.

The SSC sought and considered all recommendations from the following groups or committees before adopting this plan:

Signature Committee or Advisory Group Name English Learner Advisory Committee Other: Leadership Team

The SSC reviewed the content requirements for school plans of programs included in this SPSA and believes all such content requirements have been met, including those found in district governing board policies and in the local educational agency plan.

This SPSA is based on a thorough analysis of student academic performance. The actions proposed herein form a sound, comprehensive, coordinated plan to reach stated school goals to improve student academic performance.

This SPSA was adopted by the SSC at a public meeting on October 10, 2024.

Attested:

Principal, Wendy Meka on 10/21/24

SSC Chairperson, Cynthia Hosmer on 10/21/24